Doing Business 2015 Going Beyond Efficiency

Economy Profile 2015
El Salvador



COMPARING BUSINESS REGULATIONS FOR DOMESTIC FIRMS IN 189 ECONOMIES

A World Bank Group Flagship Report



The World Bank

1818 H Street NW, Washington, DC 20433

Telephone: 202-473-1000; Internet: www.worldbank.org

All rights reserved. 1 2 3 4 17 16 15 14

This work is a product of the staff of The World Bank with external contributions. The findings, interpretations, and conclusions expressed in this work do not necessarily reflect the views of The World Bank, its Board of Executive Directors, or the governments they represent. The World Bank does not guarantee the accuracy of the data included in this work. The boundaries, colors, denominations, and other information shown on any map in this work do not imply any judgment on the part of The World Bank concerning the legal status of any territory or the endorsement or acceptance of such boundaries.

Nothing herein shall constitute or be considered to be a limitation upon or waiver of the privileges and immunities of The World Bank, all of which are specifically reserved.



This work is available under the Creative Commons Attribution 3.0 Unported license (CC BY 3.0) http://creativecommons.org/licenses/by/3.0/igo. Under the Creative Commons Attribution license, you are free to copy, distribute, transmit, and adapt this work,

including for commercial purposes, under the following conditions:

Attribution—Please cite the work as follows: World Bank. 2014. *Doing Business 2015: Going Beyond Efficiency*. Washington, DC: World Bank Group. DOI: 10.1596/978-1-4648-0351-2. License: Creative Commons Attribution CC BY 3.0 IGO

Translations—If you create a translation of this work, please add the following disclaimer along with the attribution: *This translation was not created by The World Bank and should not be considered an official World Bank translation. The World Bank shall not be liable for any content or error in this translation.*

Adaptations—If you create an adaptation of this work, please add the following disclaimer along with the attribution: *This is an adaptation of an original work by The World Bank. Views and opinions expressed in the adaptation are the sole responsibility of the author or authors of the adaptation and are not endorsed by The World Bank.*

Third-party content—The World Bank does not necessarily own each component of the content contained within the work. The World Bank therefore does not warrant that the use of any third-party-owned individual component or part contained in the work will not infringe on the rights of those third parties. The risk of claims resulting from such infringement rests solely with you. If you wish to re-use a component of the work, it is your responsibility to determine whether permission is needed for that re-use and to obtain permission from the copyright owner. Examples of components can include, but are not limited to, tables, figures or images.

All queries on rights and licenses should be addressed to the Publishing and Knowledge Division, The World Bank, 1818 H Street NW, Washington, DC 20433, USA; fax: 202-522-2625; e-mail: pubrights@worldbank.org.

ISBN (paper): 978-1-4648-0351-2 ISBN (electronic): 978-1-4648-0352-9 DOI: 10.1596/978-1-4648-0351-2

ISSN: 1729-2638

Cover design: Corporate Visions, Inc.

CONTENTS

Introduction	4
The business environment	6
Starting a business	16
Dealing with construction permits	22
Getting electricity	32
Registering property	38
Getting credit	4 4
Protecting minority investors	51
Paying taxes	60
Trading across borders	65
Enforcing contracts	70
Resolving insolvency	76
Labor market regulation	79
Distance to frontier and ease of doing business ranking	86
Resources on the <i>Doing Business</i> website	

INTRODUCTION

Doing Business sheds light on how easy or difficult it is for a local entrepreneur to open and run a small to medium-size business when complying with relevant regulations. It measures and tracks changes in regulations affecting 11 areas in the life cycle of a business: starting a business, dealing with construction permits, getting electricity, registering property, getting credit, protecting minority investors, paying taxes, trading across borders, enforcing contracts, resolving insolvency and labor market regulation.

In a series of annual reports *Doing Business* presents quantitative indicators on business regulations and the protection of property rights that can be compared across 189 economies, from Afghanistan to Zimbabwe, over time. The data set covers 47 economies in Sub-Saharan Africa, 32 in Latin America and the Caribbean, 25 in East Asia and the Pacific, 26 in Eastern Europe and Central Asia, 20 in the Middle East and North Africa and 8 in South Asia, as well as 31 OECD high-income economies. The indicators are used to analyze economic outcomes and identify what reforms have worked, where and why.

This economy profile presents the *Doing Business* indicators for El Salvador. To allow useful comparison, it also provides data for other selected economies (comparator economies) for each indicator. The data in this report are current as of June

1, 2014 (except for the paying taxes indicators, which cover the period January–December 2013).

The Doing Business methodology has limitations. Other areas important to business—such as an economy's proximity to large markets, the quality of its infrastructure services (other than those related to trading across borders and getting electricity), the security of property from theft and looting, the transparency government procurement, macroeconomic conditions or the underlying strength of institutions—are not directly studied by *Doing Business*. The indicators refer to a specific type of business, generally a local limited liability company operating in the largest business city. Because standard assumptions are used in the data collection, comparisons and benchmarks are valid across economies. The data not only highlight the extent of obstacles to doing business; they also help identify the source of those obstacles, supporting policy makers in designing regulatory reform.

More information is available in the full report. *Doing Business 2015* presents the indicators, analyzes their relationship with economic outcomes and presents business regulatory reforms. The data, along with information on ordering *Doing Business 2015*, are available on the *Doing Business* website at http://www.doingbusiness.org.

CHANGES IN DOING BUSINESS 2015

As part of a 2-year update in methodology, Doing Business 2015 incorporates 7 important changes. First, the ease of doing business ranking as well as all topiclevel rankings are now computed on the basis of distance to frontier scores (see the chapter on the distance to frontier and ease of doing business ranking). Second, for the 11 economies with a population of more than 100 million, data for a second city have been added to the data set and the ranking calculation. These economies are Bangladesh, Brazil, China, India, Indonesia, Japan, Mexico, Nigeria, Pakistan, the Russian Federation and the United States. Third, for getting credit, the methodology has been revised for both the strength of legal rights index and the depth of credit information index. The number of points has been increased in both indices, from 10 to 12 for the strength of legal rights index and from 6 to 8 for the depth of credit information index. In addition, only credit bureaus and registries that cover at least 5% of the adult population can receive a score on the depth of credit information index.

Fourth, the name of the protecting investors indicator set has been changed to protecting minority investors to better reflect its scope—and the scope of the indicator set has been expanded to include shareholders' rights in corporate governance beyond related-party transactions. Fifth, the resolving insolvency indicator set has been expanded to include an index measuring the strength of the legal framework for insolvency. Sixth, the calculation of the distance to frontier score for paying taxes has been changed. The total tax rate component now enters the score in a nonlinear fashion, in an approach different from that used for all other indicators (see the chapter on the distance to frontier and ease of doing business ranking).

Finally, the name of the employing workers indicator set has been changed to labor market regulation, and the scope of this indicator set has also been changed. The indicators now focus on labor market regulation applying to the retail sector rather than the manufacturing sector, and their coverage has been expanded to include regulations on labor disputes and on benefits provided to workers. The labor market regulation indicators continue to be excluded from the aggregate distance to frontier score and ranking on the ease of doing business.

Beyond these changes there are 3 other updates in methodology. For paying taxes, the financial statement variables have been updated to be proportional to 2012 income per capita; previously they were proportional to 2005 income per capita. For enforcing contracts, the value of the claim is now set at twice the income per capita or \$5,000, whichever is greater. For dealing with construction permits, the cost of construction is now set at 50 times income per capita (before, the cost was assessed by the *Doing Business* respondents). In addition, this indicator set no longer includes the procedures for obtaining a landline telephone connection.

For more details on the changes, see the "What is changing in *Doing Business?*" chapter starting on page 24 of the *Doing Business 2015* report. For more details on the data and methodology, please see the "Data Notes" chapter starting on page 114 of the *Doing Business 2015* report. For more details on the distance to frontier metric, please see the "Distance to frontier and ease of doing business ranking" chapter in this profile.

For policy makers trying to improve their economy's regulatory environment for business, a good place to start is to find out how it compares with the regulatory environment in other economies. Doing Business provides an aggregate ranking on the ease of doing business based on indicator sets that measure and benchmark regulations applying to domestic small to medium-size businesses through their life cycle. Economies are ranked from 1 to 189 by the ease of doing business ranking. This year's report presents results for 2 aggregate measures: the distance to frontier score and the ease of doing business ranking. The ranking of economies is determined by sorting the aggregate distance to frontier (DTF) scores. The distance to frontier score benchmarks economies with respect to regulatory practice, showing the absolute distance to the best performance in each Doing Business indicator. An economy's distance to frontier score is indicated on a scale from 0 to 100, where 0 represents the worst performance and 100 the frontier. (See the chapter on the distance to frontier and ease of doing business). The 10 topics included in the ranking in *Doing Business* 2015: starting a business, dealing with construction permits, getting electricity, registering property, getting credit, protecting minority investors, paying taxes, trading across borders, enforcing contracts and resolving insolvency. The labor market regulation indicators (formerly employing workers) are not included in this year's aggregate ease of doing business ranking, but the data are presented in this year's economy profile.

The aggregate ranking on the ease of doing business benchmarks each economy's performance on the indicators against that of all other economies in the *Doing Business* sample (figure 1.1). While this ranking tells much about the business environment in an economy, it does not tell the whole story. The ranking on the ease of doing business, and the underlying indicators, do not measure all aspects of the business environment that matter to firms and investors or that affect the competitiveness of the economy. Still, a high ranking does mean that the government has created a regulatory environment conducive to operating a business.

ECONOMY OVERVIEW

Region: Latin America & Caribbean

Income category: Lower middle income

Population: 6,340,454

GNI per capita (US\$): 3,720

DB2015 rank: 109

DB2014 rank: 106*

Change in rank: -3

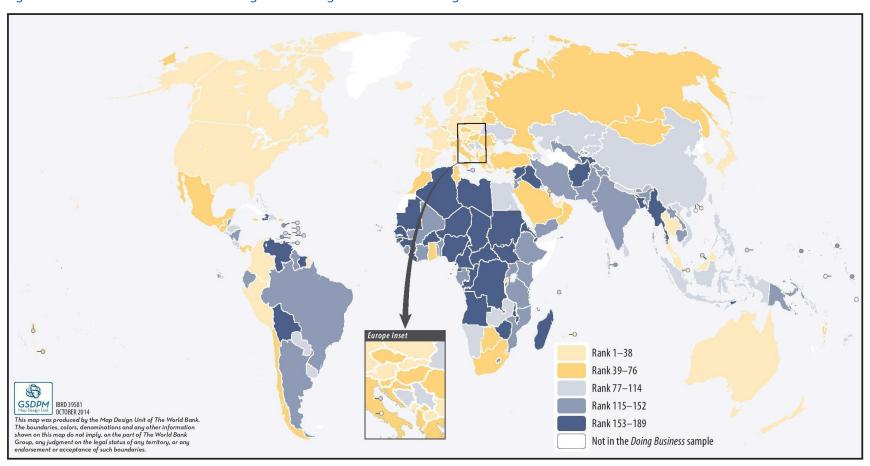
DB 2015 DTF: 59.9

DB 2014 DTF: 59.9

Change in DTF: 0

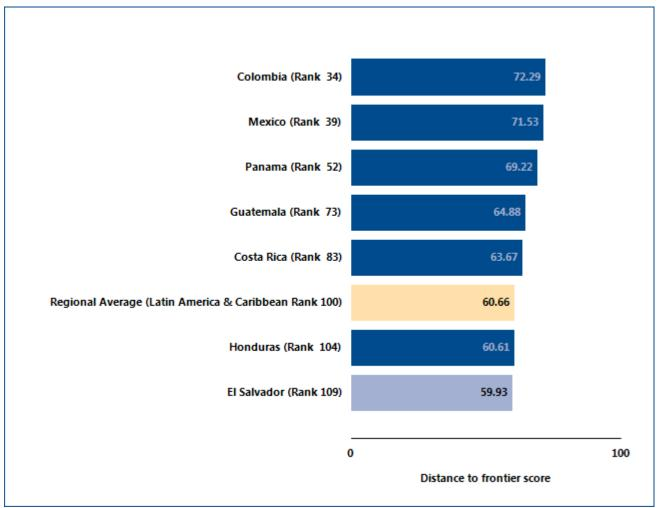
* DB2014 ranking shown is not last year's published ranking but a comparable ranking for DB2014 that captures the effects of such factors as data corrections and the changes in methodology. See the data notes starting on page 114 of the *Doing Business 2015* report for sources and definitions.

Figure 1.1 Where economies stand in the global ranking on the ease of doing business



For policy makers, knowing where their economy stands in the aggregate ranking on the ease of doing business is useful. Also useful is to know how it ranks relative to comparator economies and relative to the regional average (figure 1.2). The economy's rankings (figure 1.3) and distance to frontier scores (figure 1.4) on the topics included in the ease of doing business ranking provide another perspective.





Note: The rankings are benchmarked to June 2014 and based on the average of each economy's distance to frontier (DTF) scores for the 10 topics included in this year's aggregate ranking. The distance to frontier score benchmarks economies with respect to regulatory practice, showing the absolute distance to the best performance in each *Doing Business* indicator. An economy's distance to frontier score is indicated on a scale from 0 to 100, where 0 represents the worst performance and 100 the frontier. For the economies for which the data cover 2 cities, scores are a population-weighted average for the 2 cities. *Source: Doing Business* database.

Figure 1.3 Rankings on *Doing Business* topics - El Salvador

(Scale: Rank 189 center, Rank 1 outer edge)





Figure 1.4 Distance to frontier scores on *Doing Business* topics - El Salvador

(Scale: Score 0 center, Score 100 outer edge)

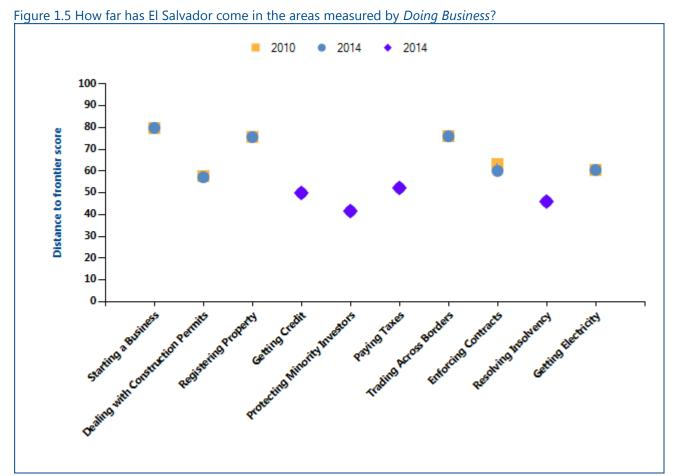


Note: The rankings are benchmarked to June 2014 and based on the average of each economy's distance to frontier (DTF) scores for the 10 topics included in this year's aggregate ranking. The distance to frontier score benchmarks economies with respect to regulatory practice, showing the absolute distance to the best performance in each *Doing Business* indicator. An economy's distance to frontier score is indicated on a scale from 0 to 100, where 0 represents the worst performance and 100 the frontier. For the economies for which the data cover 2 cities, scores are a population-weighted average for the 2 cities. *Source: Doing Business* database.

Just as the overall ranking on the ease of doing business tells Doing Business introduced the distance to frontier score. This only part of the story, so do changes in that ranking. Yearly movements in rankings can provide some indication of changes in an economy's regulatory environment for firms, but they are always relative.

Moreover, year-to-year changes in the overall rankings do not reflect how the business regulatory environment in an economy has changed over time—or how it has changed in different areas. To aid in assessing such changes, measure shows how far on average an economy is from the best performance achieved by any economy on each Doing Business indicator.

Comparing the measure for an economy at 2 points in time allows users to assess how much the economy's regulatory environment as measured by Doing Business has changed over time—how far it has moved toward (or away from) the most efficient practices and strongest regulations in areas covered by Doing Business (figure 1.5).



Note: The distance to frontier score shows how far on average an economy is from the best performance achieved by any economy on each Doing Business indicator since 2010, except for getting credit, paying taxes, protecting minority investors and resolving insolvency which had methodology changes in 2014 and thus are only comparable to 2013. The measure is normalized to range between 0 and 100, with 100 representing the best performance (the frontier). See the data notes starting on page 114 of the Doing Business 2015 report for more details on the distance to frontier score.

The absolute values of the indicators tell another part of the story (table 1.1). The indicators, on their own or in comparison with the indicators of a good practice economy or those of comparator economies in the region, may reveal bottlenecks reflected in large numbers of procedures, long delays or high costs. Or they may reveal unexpected strengths in an area of business regulation—such as a regulatory process that can be completed with a small number of procedures in a few days and at a low cost. Comparison of the economy's indicators today with those in the previous year may show where substantial bottlenecks persist—and where they are diminishing.

Table 1.1 Summary of *Doing Business* indicators for El Salvador

Indicator	El Salvador DB2015	El Salvador DB2014	Colombia DB2015	Costa Rica DB2015	Guatemala DB2015	Honduras DB2015	Mexico DB2015	Panama DB2015	Best performer globally DB2015
Starting a Business (rank)	121	114	84	118	98	138	67	38	New Zealand (1)
Starting a Business (DTF Score)	79.87	79.78	86.13	80.90	83.72	74.84	88.85	91.93	New Zealand (99.96)
Procedures (number)	8.0	8.0	8.0	9.0	6.0	12.0	6.0	5.0	New Zealand (1.0)*
Time (days)	16.5	16.5	11.0	24.0	18.5	14.0	6.3	6.0	New Zealand (0.5)
Cost (% of income per capita)	45.2	45.9	7.5	11.5	25.8	39.0	18.6	6.4	Slovenia (0.0)
Paid-in min. capital (% of income per capita)	2.7	2.8	0.0	0.0	18.7	11.5	0.0	0.0	112 Economies (0.0)*
Dealing with Construction Permits (rank)	155	153	61	52	122	103	108	63	Hong Kong SAR, China (1)
Dealing with Construction Permits (DTF Score)	57.19	57.07	76.45	78.14	66.18	69.37	68.43	75.97	Hong Kong SAR, China (95.53)

Indicator	El Salvador DB2015	El Salvador DB2014	Colombia DB2015	Costa Rica DB2015	Guatemala DB2015	Honduras DB2015	Mexico DB2015	Panama DB2015	Best performer globally DB2015
Procedures (number)	25.0	25.0	10.0	13.0	11.0	15.0	11.3	15.0	Hong Kong SAR, China (5.0)
Time (days)	115.0	115.0	73.0	113.0	158.0	82.0	87.6	101.0	Singapore (26.0)
Cost (% of warehouse value)	4.6	4.6	7.4	1.7	7.9	7.2	10.3	2.1	Qatar (0.0)*
Getting Electricity (rank)	144	142	92	46	18	110	116	29	Korea, Rep. (1)
Getting Electricity (DTF Score)	60.56	60.48	74.20	82.72	89.28	70.96	68.47	86.39	Korea, Rep. (99.83)
Procedures (number)	8.0	8.0	5.0	5.0	4.0	7.0	6.8	5.0	12 Economies (3.0)*
Time (days)	83.0	83.0	105.0	55.0	39.0	39.0	78.9	35.0	Korea, Rep. (18.0)*
Cost (% of income per capita)	543.8	563.1	504.4	196.2	514.6	918.0	346.1	9.3	Japan (0.0)
Registering Property (rank)	56	57	42	47	65	81	110	61	Georgia (1)
Registering Property (DTF Score)	75.65	75.67	79.33	78.40	74.07	70.09	62.45	74.65	Georgia (99.88)
Procedures (number)	5.0	5.0	6.0	5.0	6.0	6.0	6.8	7.0	4 Economies (1.0)*
Time (days)	31.0	31.0	16.0	19.0	24.0	22.0	63.6	22.5	3 Economies (1.0)*
Cost (% of property value)	3.8	3.8	2.0	3.4	3.8	5.7	5.1	2.4	4 Economies (0.0)*
Getting Credit (rank)	71	67	2	89	12	7	12	17	New Zealand (1)
Getting Credit (DTF Score)	50.00	50.00	95.00	45.00	80.00	85.00	80.00	75.00	New Zealand (100)
Strength of legal rights index (0-12)	3	3	12	2	9	9	8	7	3 Economies (12)*

Indicator	El Salvador DB2015	El Salvador DB2014	Colombia DB2015	Costa Rica DB2015	Guatemala DB2015	Honduras DB2015	Mexico DB2015	Panama DB2015	Best performer globally DB2015
	El Salv	El Salv	Colom	Costa	Guater	Hondu	Mexico	Panam	Best per DB2015
Depth of credit information index (0-8)	7	7	7	7	7	8	8	8	23 Economies (8)*
Credit registry coverage (% of adults)	28.2	27.3	0.0	27.4	19.2	21.8	0.0	0.0	Portugal (100.0)
Credit bureau coverage (% of adults)	32.0	83.3	87.0	100.0	8.7	36.1	100.0	63.0	23 Economies (100.0)*
Protecting Minority Investors (rank)	154	143	10	181	174	174	62	76	New Zealand (1)
Protecting Minority Investors (DTF Score)	41.67	41.67	71.67	28.33	31.67	31.67	57.50	55.83	New Zealand (81.67)
Extent of conflict of interest regulation index (0-10)	3.3	3.3	8.0	3.3	3.3	3.3	6.0	5.3	Singapore (9.3)*
Extent of shareholder governance index (0- 10)	5.0	5.0	6.3	2.3	3.0	3.0	5.5	5.8	France (7.8)*
Strength of minority investor protection index (0-10)	4.2	4.2	7.2	2.8	3.2	3.2	5.8	5.6	New Zealand (8.2)
Paying Taxes (rank)	161	159	146	121	54	153	105	166	United Arab Emirates (1)*
Paying Taxes (DTF Score)	52.31	52.31	59.71	67.27	80.04	57.92	71.17	48.60	United Arab Emirates (99.44)*
Payments (number per year)	53.0	53.0	11.0	23.0	8.0	48.0	6.0	52.0	Hong Kong SAR, China (3.0)*
Time (hours per year)	320.0	320.0	239.0	163.0	256.0	224.0	334.0	417.0	Luxembourg (55.0)
Trading Across Borders (rank)	73	72	93	47	102	70	44	9	Singapore (1)
Trading Across Borders	76.01	76.14	72.69	80.84	70.10	76.50	81.26	91.25	Singapore (96.47)

Indicator	El Salvador DB2015	El Salvador DB2014	Colombia DB2015	Costa Rica DB2015	Guatemala DB2015	Honduras DB2015	Mexico DB2015	Panama DB2015	Best performer globally DB2015
(DTF Score)									
Documents to export (number)	7	7	4	5	8	5	4	3	Ireland (2)*
Time to export (days)	13.0	13.0	14.0	14.0	17.0	12.0	12.0	10.0	5 Economies (6.0)*
Cost to export (US\$ per container)	1,045.0	1,025.0	2,355.0	1,020.0	1,355.0	1,450.0	1,499.3	665.0	Timor-Leste (410.0)
Cost to export (deflated US\$ per container)	1,045.0	1,025.3	2,355.0	1,020.0	1,355.0	1,450.0	1,499.3	665.0	
Documents to import (number)	7	7	6	5	6	6	4	3	Ireland (2)*
Time to import (days)	10.0	10.0	13.0	14.0	16.0	16.0	11.2	9.0	Singapore (4.0)
Cost to import (US\$ per container)	1,035.0	1,015.0	2,470.0	1,070.0	1,445.0	1,630.0	1,887.6	1,030.0	Singapore (440.0)
Cost to import (deflated US\$ per container)	1,035.0	1,015.3	2,470.0	1,070.0	1,445.0	1,630.0	1,887.6	1,030.0	
Enforcing Contracts (rank)	82	83	168	129	143	166	57	84	Singapore (1)
Enforcing Contracts (DTF Score)	60.06	60.06	37.66	51.13	46.35	37.90	64.61	58.87	Singapore (89.54)
Time (days)	786.0	786.0	1,288.0	852.0	1,402.0	920.0	388.9	686.0	Singapore (150.0)
Cost (% of claim)	19.2	19.2	47.9	24.3	26.5	35.2	30.9	38.0	Iceland (9.0)
Procedures (number)	35.0	35.0	33.0	40.0	31.0	47.0	36.8	32.0	Singapore (21.0)*
Resolving Insolvency (rank)	79	76	30	89	155	140	27	132	Finland (1)
Resolving Insolvency (DTF Score)	46.02	45.78	70.00	43.95	27.37	31.83	72.59	33.66	Finland (93.85)

Indicator	El Salvador DB2015	El Salvador DB2014	Colombia DB2015	Costa Rica DB2015	Guatemala DB2015	Honduras DB2015	Mexico DB2015	Panama DB2015	Best performer globally DB2015
Time (years)	3.5		1.7	3.0	3.0	3.8	1.8	2.5	Ireland (0.4)
Cost (% of estate)	12.0	12.0	6.0	14.5	14.5	14.5	18.0	25.0	Norway (1.0)
Outcome (0 as piecemeal sale and 1 as going concern)	0	0	1	0	0	0	1	0	
Recovery rate (cents on the dollar)	33.2	32.8	72.0	26.5	27.6	18.5	68.1	27.7	Japan (92.9)
Strength of insolvency framework index (0-16)	9.0	9.0	10.0	9.5	4.0	7.0	11.5	6.0	5 Economies (15.0)*

Note: DB2014 rankings shown are not last year's published rankings but comparable rankings for DB2014 that capture the effects of such factors as data corrections and changes to the methodology. Trading across borders deflated and non-deflated values are identical in DB2015 because it is defined as the base year for the deflator. The best performer on time for paying taxes is defined as the lowest time recorded among all economies in the DB2015 sample that levy the 3 major taxes: profit tax, labor taxes and mandatory contributions, and VAT or sales tax. If an economy has no laws or regulations covering a specific area—for example, insolvency—it receives a "no practice" mark. Similarly, an economy receives a "no practice" or "not possible" mark if regulation exists but is never used in practice or if a competing regulation prohibits such practice. Either way, a "no practice" mark puts the economy at the bottom of the ranking on the relevant indicator.

^{*} Two or more economies share the top ranking on this indicator. A number shown in place of an economy's name indicates the number of economies that share the top ranking on the indicator. For a list of these economies, see the *Doing Business* website (http://www.doingbusiness.org).

Formal registration of companies has many immediate benefits for the companies and for business owners and employees. Legal entities can outlive their founders. Resources are pooled as several shareholders join forces to start a company. Formally registered companies have access to services and institutions from courts to banks as well as to new markets. And their employees can benefit from protections provided by the law. An additional benefit comes with limited liability companies. These limit the financial liability of company owners to their investments, so personal assets of the owners are not put at risk. Where governments make registration easy, more entrepreneurs start businesses in the formal sector, creating more good jobs and generating more revenue for the government.

What do the indicators cover?

Doing Business measures the ease of starting a business in an economy by recording all procedures officially required or commonly done in practice by an entrepreneur to start up and formally operate an industrial or commercial business—as well as the time and cost required to complete these procedures. It also records the paid-in minimum capital that companies must deposit before registration (or within 3 months). The ranking of economies on the ease of starting a business is determined by sorting their distance to frontier scores for starting a business. These scores are the simple average of the distance to frontier scores for each of the component indicators.

To make the data comparable across economies, *Doing Business* uses several assumptions about the business and the procedures. It assumes that all information is readily available to the entrepreneur and that there has been no prior contact with officials. It also assumes that the entrepreneur will pay no bribes. And it assumes that the business:

- Is a limited liability company, located in the largest business city and is 100% domestically owned¹.
- Has between 10 and 50 employees.
- Conducts general commercial or industrial activities.

WHAT THE STARTING A BUSINESS INDICATORS MEASURE

Procedures to legally start and operate a company (number)

Preregistration (for example, name verification or reservation, notarization)

Registration in the economy's largest business city¹

Postregistration (for example, social security registration, company seal)

Time required to complete each procedure (calendar days)

Does not include time spent gathering information

Each procedure starts on a separate day (2 procedures cannot start on the same day). Procedures that can be fully completed online are recorded as ½ day.

Procedure completed once final document is received

No prior contact with officials

Cost required to complete each procedure (% of income per capita)

Official costs only, no bribes

No professional fees unless services required by law

Paid-in minimum capital (% of income per capita)

Deposited in a bank or with a notary before registration (or within 3 months)

- Has a start-up capital of 10 times income per capita.
- Has a turnover of at least 100 times income per capita.
- Does not qualify for any special benefits.
- Does not own real estate.

¹ For the 11 economies with a population of more than 100 million, data for a second city have been added.

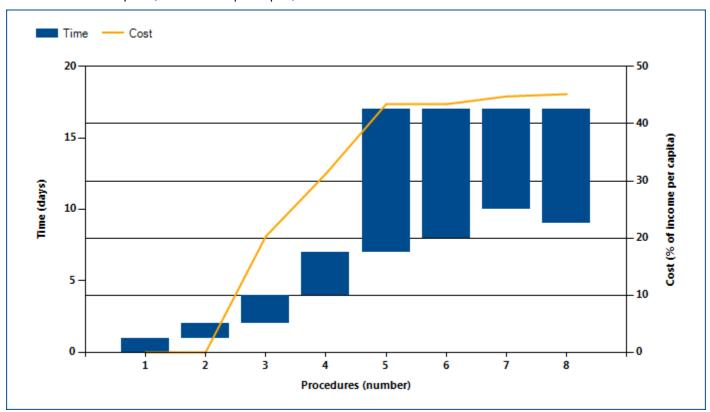
Where does the economy stand today?

What does it take to start a business in El Salvador? According to data collected by *Doing Business*, starting a business there requires 8.0 procedures, takes 16.5 days, costs 45.2% of income per capita and requires paid-in minimum capital of 2.7% of income per capita (figure 2.1). Most indicator sets refer to a case scenario in the

largest business city of an economy, except for 11 economies for which the data are a population-weighted average of the 2 largest business cities. See the chapter on distance to frontier and ease of doing business ranking at the end of this profile for more details.

Figure 2.1 What it takes to start a business in El Salvador -

Paid-in minimum capital (% of income per capita): 2.7

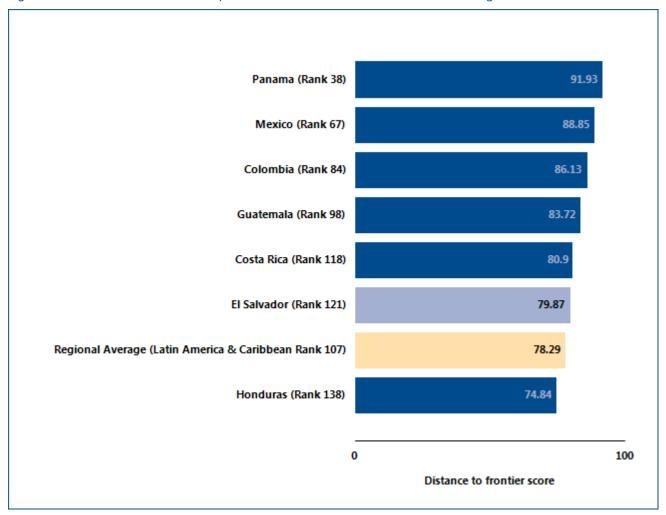


Note: Time shown in the figure above may not reflect simultaneity of procedures. Online procedures account for 0.5 days in the total time calculation. For more information on the methodology of the starting a business indicators, see the *Doing Business* website (http://www.doingbusiness.org). For details on the procedures reflected here, see the summary at the end of this chapter. *Source: Doing Business* database.

Globally, El Salvador stands at 121 in the ranking of 189 economies on the ease of starting a business (figure 2.2). The rankings for comparator economies and the regional

average ranking provide other useful information for assessing how easy it is for an entrepreneur in El Salvador to start a business.

Figure 2.2 How El Salvador and comparator economies rank on the ease of starting a business



What are the details?

Underlying the indicators shown in this chapter for El Salvador is a set of specific procedures—the bureaucratic and legal steps that an entrepreneur must complete to incorporate and register a new firm. These are identified by Doing Business through collaboration with relevant local professionals and the study of laws, regulations and publicly available information on business entry in that economy. Following is a detailed summary of those procedures, along with the associated time and cost. These procedures are those that apply to a company matching the standard assumptions "standardized company") used by Doing Business in collecting the data (see the section in this chapter on what the indicators measure).

STANDARDIZED COMPANY

Legal form: Private Limited Liability Company

Paid in minimum capital requirement: USD 100

City: San Salvador

Start-up Capital: 10 times GNI per capita

Table 2.2 Summary of time, cost and procedures for starting a business in El Salvador -

No.	Procedure	Time to complete	Cost to complete
1	Deposit the legally required initial capital in a Salvadoran bank and obtain deposit evidence or certified check. At least 5% of the initial start-up capital has to be shown and evidenced to a Salvadoran public notary. This capital has to be shown through a certified check payable to the name of the company, for the amount for which the company will initiate its operations. The check will be deposited in the company's new account once the deed is duly registered at the Registry of Commerce (that is, the company has been established). The bank that opens the account in name of the new corporation will require a certified copy of the articles of association and documents of the company's legal representative. Agency: Bank	1 day	no charge
2	Check the uniqueness of the company name in the Registry of Commerce Since April, 2008, entrepreneurs can check the uniqueness of the company name at the Registry of Commerce online (http://www.e.cnr.gob.sv/portal/). Agency: Registry of Commerce	Less than one day (online procedure)	no charge

No.	Procedure	Time to complete	Cost to complete
3	Notarize the articles of association To establish a corporation, Article 22 and Article 101 of the Code of Commerce require fulfillment of the following requirements: - Name and personal data of company shareholders (minimum of two shareholders) - Commercial name - Term, domicile, and company social purpose - Capital stock - External and fiscal auditors. The cost to notarize the articles of incorporation ranges between USD 500 to USD 1,000. Agency: Notary	2 days	Between USD 500 and USD 1,000
4	Register with the Registry of Commerce and publication and legalization of books The Registry of Commerce Act establishes fees for the registration of companies. The entrepreneur can also register at the Commercial registry with the Ministry of Labor and the Salvadorian Institute of Social Security ("trámite integral"). Article 63 establishes different fees for the company's business license according to the company's initial capital, from USD 2,000 to USD 57,150 the fee is USD 91.43; from USD 57,151 to USD 114,286 the fee is USD 137.14; from USD 114,287 to USD 228,572 the fee is USD 228.57; and, if the company's initial capital exceeds USD 228,572, the company has to pay USD 11.43 for every USD 100,000 or fraction of it, but cannot exceed USD 11,428.57. The registration fees are the following: USD 0.57 for every USD 137.14 (business license) + USD 17.14 (Balance Deposit) + USD 137.14 (business license) + USD 0.1 per page (legalization of books, assuming 3 books, 100 pages per book) + USD 34.29 (local registration). In addition, every founder partner must filled form F-210 (USD 1.25) to obtain a Salvadoran Tax Card (Numero de Identificacion Tributaria/Tarjeta de NIT). This form can be filled at the time of registration or after registration before the Ministry of Treasury (Decreto Legislativo 227 del 12 de Diciembre de 2009 Ley del NIT).	3 days	see comments
5	Accounting system The external auditor of the company authorizes the accounting procedures and the internal books, which include the general shareholders meeting book, the board of directors' book, the registry of shareholders book, and the increase or decrease of capital stock book. Article 40 of the Code of Commerce, states that the books can be	10 days	USD 450

No.	Procedure	Time to complete	Cost to complete
	legalized either by the external auditor or by the Register of Commerce. Agency: Auditor		
6	* Register employees with any of the Pension Fund Administrators (Administradora de Fondos de Pensiones). All new businesses must register employees with any of the Pension Fund Administrators (Administradora de Fondos de Pensiones). Agency: Any Pension Fund Administrator	3 days (simultaneous with previous procedure)	no charge
7	* Register the company for tax at the Mayor's Office Upon registering at the Registry of Commerce, each founder must pay a tax (Vialidad A) of about USD 10 each. Agency: Mayor's Office	1 day (simultaneous with previous procedure)	USD 50
8	* Make a company seal Because no authorization is required, it is customary for companies to make a seal. A company seal can be made in 1 or 2 days at a cost of about USD 15–USD 30, depending on the size and design selected by the client. Agency: Sealmakers	2 days (simultaneous with previous procedure)	USD 15

^{*} Takes place simultaneously with another procedure.

Note: Online procedures account for 0.5 days in the total time calculation.

Regulation of construction is critical to protect the public. But it needs to be efficient, to avoid excessive constraints on a sector that plays an important part in every economy. Where complying with building regulations is excessively costly in time and money, many builders opt out. They may pay bribes to pass inspections or simply build illegally, leading to hazardous construction that puts public safety at risk. Where compliance is simple, straightforward and inexpensive, everyone is better off.

What do the indicators cover?

Doing Business records the procedures, time and cost for a business in the construction industry to obtain all the necessary approvals to build a warehouse in the economy's largest business city, connect it to basic utilities and register the warehouse so that it can be used as collateral or transferred to another entity.

The ranking of economies on the ease of dealing with construction permits is determined by sorting their distance to frontier scores for dealing with construction permits. These scores are the simple average of the distance to frontier scores for each of the component indicators.

To make the data comparable across economies, *Doing Business* uses several assumptions about the business and the warehouse, including the utility connections.

The business:

- Is a limited liability company operating in the construction business and located in the largest business city. For the 11 economies with a population of more than 100 million, data for a second city have been added. Is domestically owned and operated.
- Has 60 builders and other employees.

The warehouse:

- Is valued at 50 times income per capita.
- Is a new construction (there was no previous construction on the land).

WHAT THE DEALING WITH CONSTRUCTION PERMITS INDICATORS MEASURE

Procedures to legally build a warehouse (number)

Submitting all relevant documents and obtaining all necessary clearances, licenses, permits and certificates

Submitting all required notifications and receiving all necessary inspections

Obtaining utility connections for water and sewerage

Registering the warehouse after its completion (if required for use as collateral or for transfer of the warehouse)

Time required to complete each procedure (calendar days)

Does not include time spent gathering information

Each procedure starts on a separate day. Procedures that can be fully completed online are recorded as ½ day.

Procedure considered completed once final document is received

No prior contact with officials

Cost required to complete each procedure (% of warehouse value)

Official costs only, no bribes

- Will have complete architectural and technical plans prepared by a licensed architect or engineer.
- Will be connected to water and sewerage (sewage system, septic tank or their equivalent). The connection to each utility network will be 150 meters (492 feet) long.
- Will be used for general storage, such as of books or stationery (not for goods requiring special conditions).
- Will take 30 weeks to construct (excluding all delays due to administrative and regulatory requirements).

Where does the economy stand today?

What does it take to comply with the formalities to build a warehouse in El Salvador? According to data collected by *Doing Business*, dealing with construction permits there requires 25.0 procedures, takes 115.0 days and costs 4.6% of the warehouse value (figure 3.1). Most indicator sets refer to a case scenario in the largest

business city of an economy, except for 11 economies for which the data are a population-weighted average of the 2 largest business cities. See the chapter on distance to frontier and ease of doing business ranking at the end of this profile for more details.

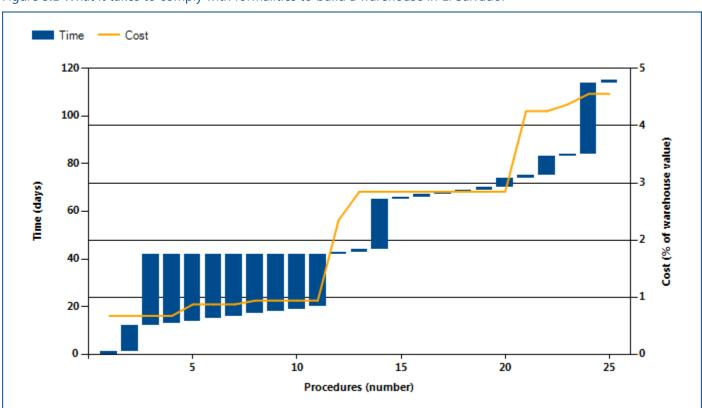


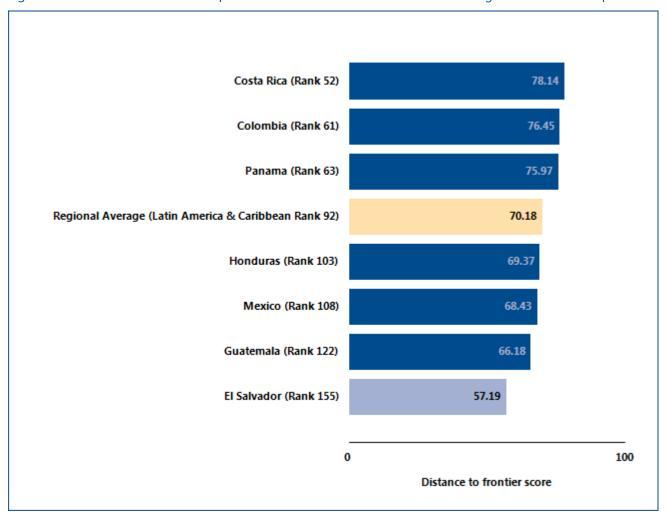
Figure 3.1 What it takes to comply with formalities to build a warehouse in El Salvador -

Note: Time shown in the figure above may not reflect simultaneity of procedures. Online procedures account for 0.5 days in the total time calculation. For more information on the methodology of the dealing with construction permits indicators, see the *Doing Business* website (http://www.doingbusiness.org). For details on the procedures reflected here, see the summary at the end of this chapter.

Globally, El Salvador stands at 155 in the ranking of 189 economies on the ease of dealing with construction permits (figure 3.2). The rankings for comparator economies and the regional average ranking provide

other useful information for assessing how easy it is for an entrepreneur in El Salvador to legally build a warehouse.

Figure 3.2 How El Salvador and comparator economies rank on the ease of dealing with construction permits



What are the details?

The indicators reported here for El Salvador are based on a set of specific procedures—the steps that a company must complete to legally build a warehouse—identified by *Doing Business* through information collected from experts in construction licensing, including architects, civil engineers, construction lawyers, construction firms, utility service providers and public officials who deal with building regulations. These procedures are those that apply to a company and structure matching the standard assumptions used by *Doing Business* in collecting the data (see the section in this chapter on what the indicators cover).

Estimated cost of construction : USD 184,910 City : San Salvador

The procedures, along with the associated time and cost, are summarized below.

Table 3.2 Summary of time, cost and procedures for dealing with construction permits in El Salvador -

No.	Procedure	Time to complete	Cost to complete
1	Pay for construction line, site qualification, and zoning revision at Commercial Bank Since 2010, the fee is 0.20 per sq. m for the Linea de Construccion y Calificacion de Lugar, 0.30 per sq. m for Revision Vial y Zonificacion and 0.34 per sq. m for the second level or basement. If the fast-track option is chosen the procedure cost is doubled. Agency: Commercial Bank	1 day	USD 1,243
2	Obtain construction line and site qualification To request a construction line, BuildCo must present the deed of ownership and a topographical plan with geodesic coordinates. This is required to ensure that public works (street or highway) will not affect the land. The construction line is the document that defines the alignment of new construction with the Metropolitan Area of San Salvador (AMSS) road network. It describes the right of way, retract area, and transversal section of the road projects to be developed, or widening to be undertaken in the San Salvador metropolitan area. The document is valid for 5 years. For San Salvador, this document should be requested at the Office of Planning of Metropolitan Area of San Salvador (OPAMSS). The site or land qualification defines whether the proposed construction is allowed on that land for the use projected. The compatibility of land use is based on reference to the soil matrix, as defined in the General Plan of Zoning in force for AMSS, which indicates the requirements for project development. This document is valid for 12 months and should be requested from OPAMSS, the Municipal Authority, or the Vice-Ministry of Housing. Time and cost have been calculated on the assumption that a special	11 days	no charge

No.	Procedure	Time to complete	Cost to complete
	service was used so that documents can be obtained in half the time if a premium (double the cost) is paid. The silence-is-consent rule applies to this procedure. Approvals are granted automatically if the applicant does not hear from OPAMSS in 30 days. Agency: OPAMSS (Office of Planning of Metropolitan Area of San Salvador)		
	Obtain approval of environmental form (formulario ambiental)		
3	According to Acuerdo Ejecutive No. 23 (Environmental Law on the Classification of Activities, Works and Projects) published in the Diario Oficial No 162, Tomo No 380 from September 1st 2008, the warehouse in the Doing Business case study would fall under Category 'A' which is exempt from an Environmental Impact Study. In this case, all that is required is for the architect or engineer to fill out an Environmental Form and submit it to MARN (Ministry of Environment). The Form outlines the project and its potential environmental impact. MARN will then decide if the work can be considered exempt from the full impact study. In the Doing Business case study, the project would most likely be exempt from the full impact study. **Agency: Ministry of Environment*	30 days	no charge
	* Obtain zoning or road construction revision		
4	The zoning or road construction revision should be requested from (Office of Planning of Metropolitan Area of San Salvador, OPAMSS), the Municipal Authority, or the Vice-Ministry of Housing. The document verifies the compliance of the planned construction with the requirements established for the use of soil, as established under the General Plan of Zoning for the Metropolitan Area of San Salvador and its standing bylaws. Compliance with this procedure includes verification of the internal road network, dwelling spaces, circulation of pedestrians, recreational areas, and the provision of equipment. **Agency: OPAMSS (Office of Planning of Metropolitan Area of San Salvador)**	21 days	no charge
5	* Request and obtain an analysis of the feasibility of having rainwater drainage BuildCo must submit a request for the feasibility of rainwater drainage study, which is performed by the OPAMSS. This municipal entity defines the place where the rainwater will be discharged. The request is submitted to the OPAMSS, the Municipal Authority, or the Vice-Ministry of Housing. In order to obtain the feasibility study, BuildCo should receive an on-site inspection by the Office of Planning of Metropolitan Area of San Salvador. As of 2010, the feasibility analysis fee is USD 0.20 per sq. m of land.	14 days	USD 372

El Salvador

No.	Procedure	Time to complete	Cost to complete
	If the fast-track option is chosen the procedure cost is doubled. Agency: OPAMSS (Office of Planning of Metropolitan Area of San Salvador)		
6	* Request and obtain analysis of the feasibility of connecting to potable water and sewage services. BuildCo must submit a request for the feasibility of potable water and sewage services study with the national water and sewage utility (ANDA). The utility defines the place of sewage discharge and where the requested amount of water is served. In order to obtain the feasibility study, BuildCo should receive an on-site inspection by the national water and sewage utility (ANDA). Agency: ANDA	21 days	no charge
7	* Request and obtain an analysis of the feasibility of connecting to electricity At this point, BuildCo applies for the point of delivery of electric power and indicates the amount requested. This request should be placed with the local private power company (in this case, Electric Lightning Company of San Salvador, CAESS). In order to obtain the feasibility study, BuildCo should receive an on-site inspection by a local private power company (CAESS). Agency: CAESS	15 days	no charge
8	* Pay for water and electric power feasibility analyses After the request for the feasibility analyses at the two agencies, payment to both agencies is made through a commercial bank. Agency: Commercial bank	1 day	USD 123
9	* Receive inspection by the Office of Planning of Metropolitan Area of San Salvador Agency: OPAMSS (Office of Planning of Metropolitan Area of San Salvador)	1 day	no charge

No.	Procedure	Time to complete	Cost to complete
10	* Receive inspection by the national water and sewage utility (ANDA) Agency: ANDA	1 day	no charge
11	* Receive inspection by a local private power company (CAESS) Agency: CAESS	1 day	no charge
12	Pay construction permit application fee at Commercial Bank According to Diario Oficial No. 176, Tomo No. 388 of 22 September 2010, the fee for this procedure is USD 1.00 per sq. m., based on the area of the construction. If the fast-track option is chosen the procedure cost is doubled. Agency: Commercial Bank	1 day	USD 2,601
13	* Pay construction permit application fee to Municipal Authority BuildCo must also pay a construction permit application fee to the Municipal Authority. Agency: Municipal Authority	1 day	USD 925
14	Obtain construction permit The following documents are needed to obtain the construction permit, which constitutes the final approval of the project: soil study, architectonic designs, structural designs, electric system designs, hydraulic systems design, mechanical systems designs, fireproof system, calculations report, and technical specifications. The construction permit is granted by the OPAMSS in San Salvador or by the Municipal Authority or the Vice-Ministry of Housing. The different approvals mentioned are coordinated by the OPAMSS itself and do not require BuildCo's follow up. Agency: OPAMSS (Office of Planning of Metropolitan Area of San Salvador)	21 days	no charge
15	Receive first inspection during construction The OPAMSS must be notified of the start of the construction and will then inspect the site at least once per month. The notice must be given at least 15 days before the start of construction. An inspection takes 2 -	1 day	no charge

No.	Procedure	Time to complete	Cost to complete
	- 3 hours and does not interrupt construction work.	СССТ	
	According to "Reglamento a la Ley de Desarrollo y Ordenamiento Territorial del Area Metropolitana de San Salvador y de los Municipios Aledaños con sus Anexo" (article VIII.27), the OPAMSS with the collaboration of the appropriate institutions and municipalities from AMSS, has the right and obligation to inspect all the works of division (of lands into plots) and / or construction by qualified staff duly authorized to enforce this regulation. The builders or owners of the work will not be able to prevent the inspections and must provide access to the documentation indicated in this Regulation. Inspectors from OPAMSS must visit at least once a month, unless the OPAMSS suggests having more frequent inspections. Inspectors must periodically submit reports of their visits and will be jointly responsible with the Director of the construction works, if they do not report the corresponding anomalies. The inspection is performed at no cost. **Agency: OPAMSS (Office of Planning of Metropolitan Area of San Salvador), Municipal Authority or Vice-Ministry of Housing is involved in this procedure*		
	Receive inspection during construction - II		
16	Agency: OPAMSS (Office of Planning of Metropolitan Area of San Salvador), Municipal Authority or Vice-Ministry of Housing is involved in this procedure	1 day	no charge
	Receive inspection during construction - III		
17	Agency: OPAMSS (Office of Planning of Metropolitan Area of San Salvador), Municipal Authority or Vice-Ministry of Housing is involved in this procedure	1 day	no charge
	Receive inspection during construction - IV		
18	Agency: OPAMSS (Office of Planning of Metropolitan Area of San Salvador), Municipal Authority or Vice-Ministry of Housing is involved in this procedure	1 day	no charge
	Receive inspection during construction - V		
19	Agency: OPAMSS (Office of Planning of Metropolitan Area of San Salvador), Municipal Authority or Vice-Ministry of Housing is involved in	1 day	no charge

No.	Procedure	Time to complete	Cost to complete
	this procedure	·	
20	Request and receive inspection from Fire Department From the time of the request, it takes about 4 5 working days until the fire inspectors visit the site. Agency: Fire Department	4 days	no charge
21	Request "recepcion de obras" and obtain final inspection The project manager at BuildCo needs to fill out a form and request the "recepcion de obra" at OPAMSS. Once the construction is completed and the final inspection is done jointly by OPAMSS and the corresponding Municipality, BuildCo will obtain the "Recepción de obras". This is the official resolution BuildCo is given that proofs that the construction has been done in accordance to plans. According to Diario Oficial No. 17, Tomo No. 388 of September 2010, the fee is USD 1 per sq. m. (or USD 2 per sq. m for the fast-track option) based on the construction area. Agency: OPAMSS (Office of Planning of Metropolitan Area of San Salvador), Municipal Authority or Vice-Ministry of Housing is involved in this procedure	1 day	USD 2,601
22	Obtain "recepción de obras" and request occupancy permit The "recepcion de obras" is granted once the final inspection by OPAMSS and the Municipal Authority is approved,. This "recepcion de obras" will be necessary for BuildCo to obtain the occupancy permit ("permiso de habitar") from the Municipality Agency. The cost associated to the occupancy permit, assuming that BuildCo constructs the warehouse in Apopa is of USD 221.10. The cost per square meter to obtain this permit in this Municipality is of USD 0.17 per square meter. Agency: OPAMSS (Office of Planning of Metropolitan Area of San Salvador), Municipal Authority or Vice-Ministry of Housing.	8 days	no charge
23	Obtain occupancy permit Agency: Municipal Authority	1 day	USD 221

Doing Business 2015

El Salvador

No.	Procedure	Time to complete	Cost to complete
24	Obtain water and sewage connection All utilities can be requested only after the occupancy permit is granted. Agency: ANDA	30 days	USD 338
25	Arrange for payments at a commercial bank for utility connections It is assumed that BuildCo arranges for as many concurrent payments as possible to save time. Agency: Commercial Bank	1 day	no charge

^{*} Takes place simultaneously with another procedure.

Note: Online procedures account for 0.5 days in the total time calculation.

Access to reliable and affordable electricity is vital for businesses. To counter weak electricity supply, many firms in developing economies have to rely on self-supply, often at a prohibitively high cost. Whether electricity is reliably available or not, the first step for a customer is always to gain access by obtaining a connection.

What do the indicators cover?

Doing Business records all procedures required for a local business to obtain a permanent electricity connection and supply for a standardized warehouse, as well as the time and cost to complete them. These procedures include applications and contracts with electricity utilities, clearances from other agencies and the external and final connection works. The ranking of economies on the ease of getting electricity is determined by sorting their distance to frontier scores for getting electricity. These scores are the simple average of the distance to frontier scores for each of the component indicators. To make the data comparable across economies, several assumptions are used.

The warehouse:

- Is owned by a local entrepreneur, located in the economy's largest business city, in an area where other warehouses are located. For the 11 economies with a population of more than 100 million, data for a second city have been added.
- Is not in a special economic zone where the connection would be eligible for subsidization or faster service.
- Is located in an area with no physical constraints (ie. property not near a railway).
- Is a new construction being connected to electricity for the first time.
- Is 2 stories, both above ground, with a total surface of about 1,300.6 square meters (14,000 square feet), is built on a plot of 929 square meters (10,000 square feet), is used for storage of refrigerated goods

The electricity connection:

 Is 150 meters long and is a 3-phase, 4-wire Y, 140-kilovolt-ampere (kVA) (subscribed capacity) connection.

WHAT THE GETTING ELECTRICITY INDICATORS MEASURE

Procedures to obtain an electricity connection (number)

Submitting all relevant documents and obtaining all necessary clearances and permits

Completing all required notifications and receiving all necessary inspections

Obtaining external installation works and possibly purchasing material for these works

Concluding any necessary supply contract and obtaining final supply

Time required to complete each procedure (calendar days)

Is at least 1 calendar day

Each procedure starts on a separate day

Does not include time spent gathering information

Reflects the time spent in practice, with little follow-up and no prior contact with officials

Cost required to complete each procedure (% of income per capita)

Official costs only, no bribes

Excludes value added tax

- Is to either the low-voltage or the mediumvoltage distribution network and either overhead or underground, whichever is more common in the area where the warehouse is located. Included only negligible length in the customer's private domain.
- Requires crossing of a 10-meter road but all the works are carried out in a public land, so there is no crossing into other people's private property.
- Involves installing one electricity meter. The monthly electricity consumption will be 26880 kilowatt hour (kWh). The internal electrical wiring has been completed.

Where does the economy stand today?

What does it take to obtain a new electricity connection in El Salvador? According to data collected by *Doing Business*, getting electricity there requires 8.0 procedures, takes 83.0 days and costs 543.8% of income per capita (figure 4.1).

Most indicator sets refer to a case scenario in the largest business city of an economy, except for 11 economies for which the data are a population-weighted average of the 2 largest business cities. See the chapter on distance to frontier and ease of doing business ranking at the end of this profile for more details.

Time — Cost

100

80

600

400

100

200

200

200

100

200

100

200

200

200

200

200

200

200

200

200

200

200

200

200

200

200

200

200

200

200

200

200

200

200

200

200

200

200

200

200

200

200

200

200

200

200

200

200

200

200

200

200

200

200

200

200

200

200

200

200

200

200

200

200

200

200

200

200

200

200

200

200

200

200

200

200

200

200

200

200

200

200

200

200

200

200

200

200

200

200

200

200

200

200

200

200

200

200

200

200

200

200

200

200

200

200

200

200

200

200

200

200

200

200

200

200

200

200

200

200

200

200

200

200

200

200

200

200

200

200

200

200

200

200

200

200

200

200

200

200

200

200

200

200

200

200

200

200

200

200

200

200

200

200

200

200

200

200

200

200

200

200

200

200

200

200

200

200

200

200

200

200

200

200

200

200

200

200

200

200

200

200

200

200

200

200

200

200

200

200

200

200

200

200

200

200

200

200

200

200

200

200

200

200

200

200

200

200

200

200

200

200

200

200

200

200

200

200

200

200

200

200

200

200

200

200

200

200

200

200

200

200

200

200

200

200

200

200

200

200

200

200

200

200

200

200

200

200

200

200

200

200

200

200

200

200

200

200

200

200

200

200

200

200

200

200

200

200

200

200

200

200

200

200

200

200

200

200

200

200

200

200

200

200

200

200

200

200

200

200

200

200

200

200

200

200

200

200

200

200

200

200

200

200

200

200

200

200

200

200

200

200

200

200

200

200

200

200

200

200

200

200

200

200

200

200

200

200

200

200

200

200

200

200

200

200

200

200

200

200

200

200

200

200

200

200

200

200

200

200

200

200

200

200

200

200

200

200

200

200

200

200

200

200

200

200

200

200

200

200

200

200

200

200

200

200

200

200

200

200

200

200

200

200

200

200

200

200

200

200

200

200

200

200

200

200

200

200

200

200

200

200

200

200

200

200

200

Figure 4.1 What it takes to obtain an electricity connection in El Salvador -

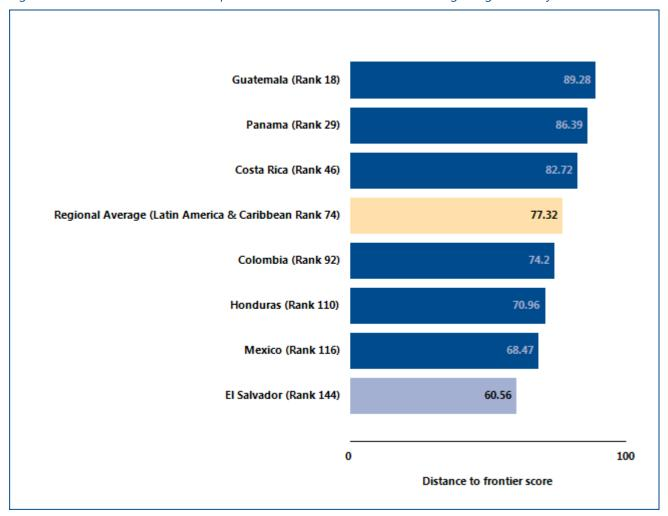
Note: Time shown in the figure above may not reflect simultaneity of procedures. For more information on the methodology of the getting electricity indicators, see the *Doing Business* website (http://www.doingbusiness.org). For details on the procedures reflected here, see the summary at the end of this chapter.

Procedures (number)

Globally, El Salvador stands at 144 in the ranking of 189 economies on the ease of getting electricity (figure 4.2). The rankings for comparator economies and the regional

average ranking provide another perspective in assessing how easy it is for an entrepreneur in El Salvador to connect a warehouse to electricity.

Figure 4.2 How El Salvador and comparator economies rank on the ease of getting electricity



What are the details?

The indicators reported here for El Salvador are based on a set of specific procedures—the steps that an entrepreneur must complete to get a warehouse connected to electricity by the local distribution utility—identified by *Doing Business*. Data are collected from the distribution utility, then completed and verified by electricity regulatory agencies and independent professionals such as electrical engineers, electrical contractors and construction companies. The electricity distribution utility surveyed is the one serving the area (or areas) in which warehouses are located. If there is a choice of distribution utilities, the one serving the largest number of customers is selected.

OBTAINING AN ELECTRICITY CONNECTION Name of utility: AES El Salvador City: San Salvador

The procedures are those that apply to a warehouse and electricity connection matching the standard assumptions used by *Doing Business* in collecting the data (see the section in this chapter on what the indicators cover). The procedures, along with the associated time and cost, are summarized below.

Table 4.2 Summary of time, cost and procedures for getting electricity in El Salvador -

No.	Procedure	Time to complete	Cost to complete
1	The client hires an electrician authorized by the Superintendence of Electricity and Telecommunications (SIGET) to request the service with AES EL Salvador and to inspect and certify the internal installation The service request must be submitted and signed by a certified electrician the Superintendence of Electricity and Telecommunications (SIGET). The customer therefore has to first hire such an electrician. Agency: Electricista certificado por SIGET (Superintendencia de Electricidad y Telecomunicaciones)	7 calendar days	USD 200
2	The client or its electrician submits in person the request for "feasibility of electricity service" with AES El Salvador and awaits the outcome of the report The customer's electrician submits the application for a feasibility study. The service request must be signed by a certified electrician the Superintendence of Electricity and Telecommunications (SIGET). With the application the following information should be submitted: • the load needed (140kVA) and • the Certificate of Guarantee of Safety of the Internal Electrical Installations, according to the form established by the distributor. The certificate should have been issued by a licensed Electrical Engineer or a certified electrician (submit also copy of the credentials, i.e. that he is accredited as an electrician with SIGET). • a sketch of geographical location, indicating complete nomenclature and any other reference point that allows quick access to the site.	14 calendar days	USD 72.64

No.	Procedure	Time to complete	Cost to complete
	 Presented with single identity document (Documento Unico de Identidad -DUI), Driving License or Passport. If the client cannot appear, he or she has to send a letter requesting the connection of her service, attaching a photocopy of her ID, Driving License or Passport. If the service is to be connected to a private line, it must be built according to form 66-E issued by SIGET. Additionally it must submit authorization letter and photocopy of ID, Driving License or Passport of the owner of line. AES El Salvador will identify the best delivery point for the new connection and send the client a notice authorizing the service. Agency: AES El Salvador		
3	* In order to identify the point of connection and determine the feasibility, AES El Salvador inspects in situ the client's property To inform the feasibility study a site visit is conducted. It is recommended that a representative of the applicant be present during the inspection. Agency: AES El Salvador	10 calendar days	USD 0
4	After receiving the certificate of feasibility, the client submits the electrical plans for revision together with the official application and requests a cost estimate from AES El Salvador The customer must submit the following documents with the official application: • the feasibility report and point of delivery, • a draft budget, • Certification of Guarantee of the Security of internal installations (by a responsible electrician), • electrical plans, • location sketches, etc AES El Salvador will then revise the electrical plans, calculate the budget and send it in writing to the client. Agency: AES El Salvador	12 calendar days	USD 197.36

No.	Procedure	Time to complete	Cost to complete
5	* AES El Salvador inspects for the second time in order to prepare the budget Another inspection is performed to inform the budget and the client has to be present. Agency: AES El Salvador	7 calendar days	USD 0
6	The client or his authorized contractor installs the transformers and the cables for the external wiring Once the customer has received the budget and agrees with it, the client can start preparing the works that fall into his responsibility. He will install the transformers and poles (if needed) and prepare the cables that the utility will later connect to the meter etcThe time estimate for this procedure includes the wait time to obtain the relevant material. Customers have the choice of paying for this investment themselves and for getting in return a lower consumption tariff or asking the utility to bear the investment in return for a higher consumption tariff later on. Most costumers with a load of 140kVA prefer the first option of making the initial investment in return for lower consumption tariffs later on. Agency: Sub-contratista	21 calendar days	USD 14,500
7	The client or his authorized contractor submits the plans of the constructed connection for approval Agency: AES El Salvador	10 calendar days	USD 91.66
8	The client pays for the connection, signs the supply agreement and waits for AES El Salvador to finalize the external connection The utility only installs the meter, connects it and makes a service test. Prior to the service connection, the completion of the works of electrical installations is verified in order to schedule the connection. The meter installation is simultaneous with the connection and the electricity begins to flow from the moment the connection is made. Agency: AES El Salvador	19 calendar days	USD 5,169.09

^{*} Takes place simultaneously with another procedure.

Ensuring formal property rights is fundamental. Effective administration of land is part of that. If formal property transfer is too costly or complicated, formal titles might go informal again. And where property is informal or poorly administered, it has little chance of being accepted as collateral for loans—limiting access to finance.

What do the indicators cover?

Doing Business records the full sequence of procedures necessary for a business to purchase property from another business and transfer the property title to the buyer's name. The transaction is considered complete when it is opposable to third parties and when the buyer can use the property, use it as collateral for a bank loan or resell it. The ranking of economies on the ease of registering property is determined by sorting their distance to frontier scores for registering property. These scores are the simple average of the distance to frontier scores for each of the component indicators. To make the data comparable across economies, several assumptions about the parties to the transaction, the property and the procedures are used.

The parties (buyer and seller):

- Are limited liability companies, 100% domestically and privately owned and perform general commercial activities.
- Are located in the economy's largest business city².
- Have 50 employees each, all of whom are nationals.

The property (fully owned by the seller):

- Has a value of 50 times income per capita. The sale price equals the value.
- Is registered in the land registry or cadastre, or both, and is free of title disputes.
- Property will be transferred in its entirety.

WHAT THE REGISTERING PROPERTY

INDICATORS MEASURE

Procedures to legally transfer title on immovable property (number)

Preregistration (for example, checking for liens, notarizing sales agreement, paying property transfer taxes)

Registration in the economy's largest business city²

Postregistration (for example, filing title with the municipality)

Time required to complete each procedure (calendar days)

Does not include time spent gathering information

Each procedure starts on a separate day. Procedures that can be fully completed online are recorded as ½ day.

Procedure considered completed once final document is received

No prior contact with officials

Cost required to complete each procedure (% of property value)

Official costs only, no bribes

No value added or capital gains taxes included

- Is located in a periurban commercial zone, and no rezoning is required.
- Has no mortgages attached, has been under the same ownership for the past 10 years.
- Consists of 557.4 square meters (6,000 square feet) of land and a 10-year-old, 2-story warehouse of 929 square meters (10,000 square feet). The warehouse is in good condition and complies with all safety standards, building codes and legal requirements. There is no heating system.

² For the 11 economies with a population of more than 100 million, data for a second city have been added.

Where does the economy stand today?

What does it take to complete a property transfer in El Salvador? According to data collected by *Doing Business*, registering property there requires 5.0 procedures, takes 31.0 days and costs 3.8% of the property value (figure 5.1).

Most indicator sets refer to a case scenario in the largest business city of an economy, except for 11 economies for which the data are a population-weighted average of the 2 largest business cities. See the chapter on distance to frontier and ease of doing business ranking at the end of this profile for more details.

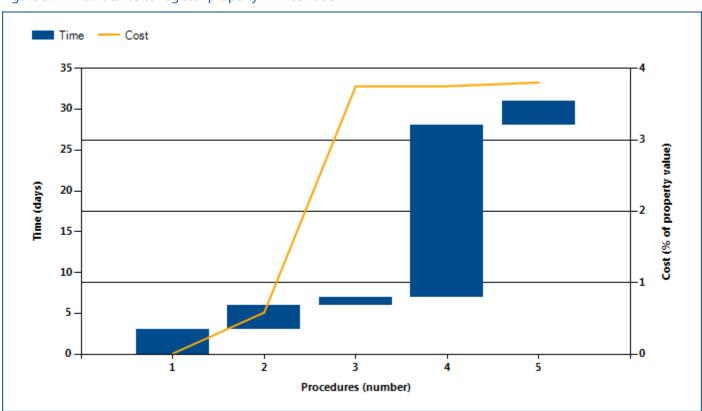


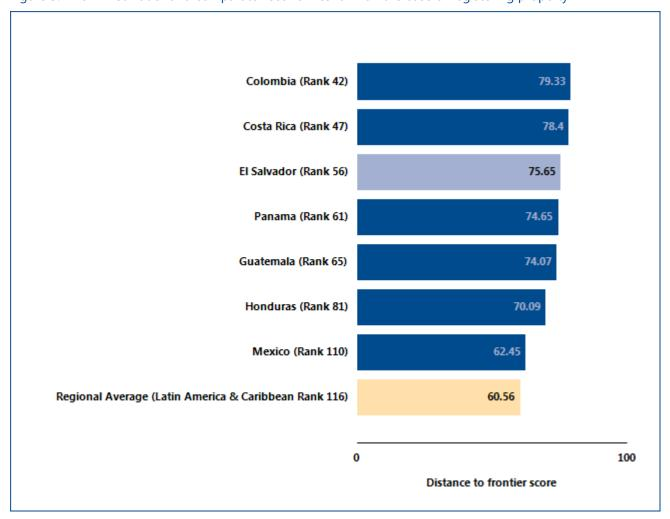
Figure 5.1 What it takes to register property in El Salvador -

Note: Time shown in the figure above may not reflect simultaneity of procedures. Online procedures account for 0.5 days in the total time calculation. For more information on the methodology of the registering property indicators, see the *Doing Business* website (http://www.doingbusiness.org). For details on the procedures reflected here, see the summary at the end of this chapter. *Source: Doing Business* database.

Globally, El Salvador stands at 56 in the ranking of 189 economies on the ease of registering property (figure 5.2). The rankings for comparator economies and the

regional average ranking provide other useful information for assessing how easy it is for an entrepreneur in El Salvador to transfer property.

Figure 5.2 How El Salvador and comparator economies rank on the ease of registering property



What are the details?

The indicators reported here are based on a set of specific procedures—the steps that a buyer and seller must complete to transfer the property to the buyer's name—identified by *Doing Business* through information collected from local property lawyers, notaries and property registries. These procedures are those that apply to a transaction matching the standard assumptions used by *Doing Business* in collecting the data (see the section in this chapter on what the indicators cover).

STANDARD PROPERTY	TRANSFER
Property value:	USD 184,910
City:	San Salvador

The procedures, along with the associated time and cost, are summarized below.

Table 5.2 Summary of time, cost and procedures for registering property in El?? Salvador

No.	Procedure	Time to complete	Cost to complete
1	Obtain a Literal Certification (LC) and a Non-Lien Certification (NEC) of the property at the Register of Property These documents are requested as due diligence in order to verify the standing of the property. The LC may already be in the possession of the seller. Both certifications must be obtained by the seller before starting the transaction formally. The Literal Certification is not necessary if the seller has the property title. Agency: Property Registry	3 days	Literal Certification: \$8.86 + Non-Lien Certification (NEC) 8.86 + \$0.35 per page
2	Preparation and notarization of the sale agreement A notary will prepare and notarize the sale agreement. In El Salvador, only lawyers are notaries. The parties are responsible for gathering all the documentation to be presented to the notary. The documentation shall include: (i) Photocopy of the parties ID's of the Limited Liability Companies (LLC) (ii) Photocopy of the Tax Identification Numbers (NIT) of the parties (iii) Photocopy of the corporate documents of the LLC's (Articles of Incorporation, credentials, documents that can duly establish the legal representation and empowerment of the representatives of the LLC, etc) (iv) Photocopy of the Tax Identification Numbers (NIT) of the LLC's (v) Copy of the property title or Literal Certification (LC) (obtained in Procedure 1) (vi) Proof of payments of municipal taxes (vii) Proof that parties are tax solvent with Ministry of Finance Agency: Public Notary	3 days	0.15 – 1.0% of property price (notary's fees)

No.	Procedure	Time to complete	Cost to complete
3	Payment of registration fees and transfer tax at a commercial bank Agency: Commercial Bank	1 day	0.63% of property price (Registration Fee) + 3% over the excess of \$ 28,571.43 of the total price (Transfer of Real Estate Tax)
4	The deed is presented to the Registry office for registration The public deed is filed at the Register of Property to be recorded under the name of the buyer. The deed will be registered, if it meets all the legal requirements, in 2 - 4 weeks. The registry has to check with the Ministry of Finance ("Hacienda") if the parties are Tax solvent. In addition to reforms at the registry set out by the Law on Standard Procedures of August 2004, an electronic system is currently being introduced and, once fully functional, is expected to reduce the registration time. In addition, a special service is available (mainly used by banks, law firms or companies). Upon signing a special agreement with the registry, certain services and documents can be obtained faster (within 2-8 working days) in exchange for a premium payment. The payment is a fixed amount determined according to a cost table. The amount is usually automatically withdrawn from a special running account at the registry. At the time of signing the agreement, the user sets up this account, depositing a certain amount (not more than US\$ 100). The agreement has to be renewed on an annual basis. This service is not taken into account here, since it is only one transaction. **Agency: Property Registry**	14-28 days (10- 20 working days)	Already paid
5	The public deed is filed at the respective Municipality This is done in order to update the information at the Municipality and for calculation on municipal taxes. The title is already valid even if not filed at the Municipality. The incentive to file the public deed lies on the old owner, who will have to continue paying the taxes on the property if this is not done. Depending on the municipality, this step can take from 1 to 5 days. In San Salvador, the municipality has offices in each district. If someone goes to district 1 to register a property that is located on district 4, the registry process can take about 5 days, because the documents of the property are in district 4, but if going directly to district 4, the registry process takes about 1 to 2 days. Total cost is calculated based on a land area of 557.4 square meters, as in the assumptions of this case study. Agency: Municipality	1-5 days	USD 0.06 for every USD 114.29 of the property value declared in the deed

^{*} Takes place simultaneously with another procedure.

Note: Online procedures account for 0.5 days in the total time calculation. *Source: Doing Business* database.

Two types of frameworks can facilitate access to credit and improve its allocation: credit information systems and borrowers and lenders in collateral and bankruptcy laws. Credit information systems enable lenders' rights to view a potential borrower's financial history (positive or negative)—valuable information to consider when assessing risk. And they permit borrowers to establish a good credit history that will allow easier access to credit. Sound collateral laws enable businesses to use their assets, especially movable property, as security to generate capital—while strong creditors' rights have been associated with higher ratios of private sector credit to GDP.

What do the indicators cover?

Doing Business assesses the sharing of credit information and the legal rights of borrowers and lenders with respect to secured transactions through 2 sets of indicators. The depth of credit information index measures rules and practices affecting the coverage, scope and accessibility of credit information available through a credit registry or a credit bureau. The strength of legal rights index measures whether certain features that facilitate lending exist within the applicable collateral and bankruptcy laws. Doing Business uses two case scenarios, Case A and Case B, to determine the scope of the secured transactions system, involving a secured borrower and a secured lender and examining legal restrictions on the use of movable collateral (for more details on each case, see the Data Notes section of the *Doing Business 2015* report). These scenarios assume that the borrower:

- Is a private limited liability company.
- Has its headquarters and only base of operations in the largest business city. For the 11 economies with a population of more than 100 million, data for a second city have been added.

WHAT THE GETTING CREDIT INDICATORS MEASURE

Strength of legal rights index (0-12)³

Rights of borrowers and lenders through collateral laws

Protection of secured creditors' rights through bankruptcy laws

Depth of credit information index (0-8)⁴

Scope and accessibility of credit information distributed by credit bureaus and credit registries

Credit bureau coverage (% of adults)

Number of individuals and firms listed in largest credit bureau as percentage of adult population

Credit registry coverage (% of adults)

Number of individuals and firms listed in credit registry as percentage of adult population

- Has up to 50 employees.
- Is 100% domestically owned, as is the lender.

The ranking of economies on the ease of getting credit is determined by sorting their distance to frontier scores for getting credit. These scores are the distance to frontier score for the strength of legal rights index and the depth of credit information index.

³ For the legal rights index, 2 new points are added in *Doing Business 2015* for new data collected to assess the overall legal framework for secured transactions and the functioning of the collateral registry.

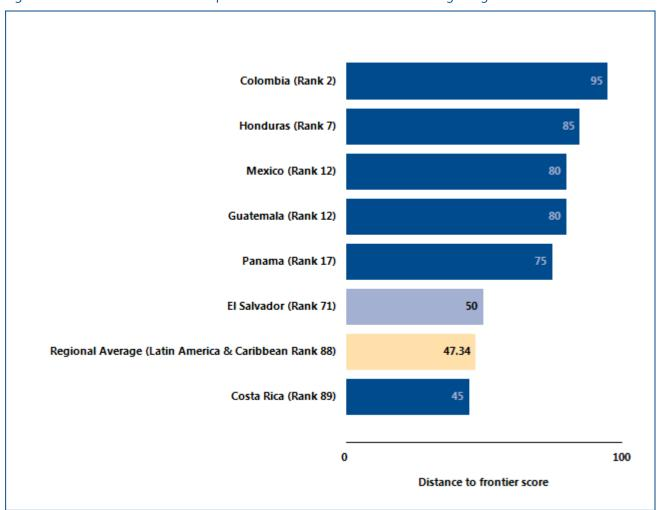
⁴ For the credit information index, 2 new points are added in *Doing Business 2015* for new data collected on accessing borrowers' credit information online and availability of credit scores.

Where does the economy stand today?

How well do the credit information system and collateral and bankruptcy laws in El Salvador facilitate access to credit? The economy has a score of 7 on the depth of credit information index and a score of 3 on the strength of legal rights index (see the summary of scoring at the end of this chapter for details). Higher scores indicate more credit information and stronger legal rights for borrowers and lenders.

Globally, El Salvador stands at 71 in the ranking of 189 economies on the ease of getting credit (figure 6.1). The rankings for comparator economies and the regional average ranking provide other useful information for assessing how well regulations and institutions in El Salvador support lending and borrowing.

Figure 6.1 How El Salvador and comparator economies rank on the ease of getting credit

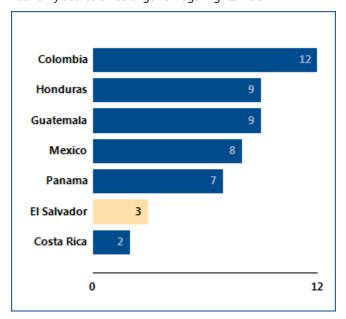


One way to put an economy's score on the getting credit indicators into context is to see where the economy stands in the distribution of scores across economies. Figure 6.2 highlights the score on the strength of legal

rights index for El Salvador and shows the scores for comparator economies as well as the regional average score. Figure 6.3 shows the same for the depth of credit information index.

Figure 6.2 How strong are legal rights for borrowers and lenders?

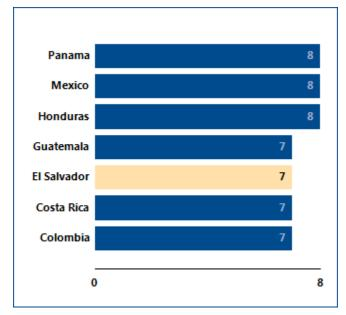
Economy scores on strength of legal rights index



Note: Higher scores indicate that collateral and bankruptcy laws are better designed to facilitate access to credit. Source: Doing Business database.

Figure 6.3 How much credit information is shared—and how widely?

Economy scores on depth of credit information index



Note: Higher scores indicate the availability of more credit information, from either a credit registry or a credit bureau, to facilitate lending decisions. If the credit bureau or registry is not operational or covers less than 5% of the adult population, the total score on the depth of credit information index is 0.

When economies strengthen the legal rights of lenders and borrowers under collateral and bankruptcy laws, and increase the scope, coverage and accessibility of credit information, they can increase entrepreneurs' access to credit. What credit reforms has *Doing Business* recorded in El Salvador (table 6.1)?

Table 6.1 How has El Salvador made getting credit easier—or not? By *Doing Business* report year from DB2010 to DB2015

DB year	Reform
DB2013	El Salvador improved access to credit information through a new law regulating the management of personal credit information.

Note: For information on reforms in earlier years (back to DB2005), see the *Doing Business* reports for these years, available at http://www.doingbusiness.org.

Source: Doing Business database.

What are the details?

The getting credit indicators reported here for El Salvador are based on detailed information collected in that economy. The data on credit information sharing are collected through a survey of a credit registry and/or credit bureau (if one exists). To construct the depth of credit information index, a score of 1 is assigned for each of 8 features of the credit registry or credit bureau (see summary of scoring below).

The data on the legal rights of borrowers and lenders are gathered through a survey of financial lawyers and verified through analysis of laws and regulations as well as public sources of information on collateral and bankruptcy laws. For the strength of legal rights index, a score of 1 is assigned for each of 10 aspects related to legal rights in collateral law and 2 aspects in bankruptcy law.

Strength of legal rights index (0–12)	Index score: 3
Does an integrated or unified legal framework for secured transactions that extends to the creation, publicity and enforcement of functional equivalents to security interests in movable assets exist in the economy?	No
Does the law allow businesses to grant a non possessory security right in a single category of movable assets, without requiring a specific description of collateral?	No
Does the law allow businesses to grant a non possessory security right in substantially all of its assets, without requiring a specific description of collateral?	Yes
May a security right extend to future or after-acquired assets, and may it extend automatically to the products, proceeds or replacements of the original assets?	No
Is a general description of debts and obligations permitted in collateral agreements; can all types of debts and obligations be secured between parties; and can the collateral agreement include a maximum amount for which the assets are encumbered?	Yes
Is a collateral registry in operation for both incorporated and non-incorporated entities, that is unified geographically and by asset type, with an electronic database indexed by debtor's name?	Yes
Does a notice-based collateral registry exist in which all functional equivalents can be registered?	No
Does a modern collateral registry exist in which registrations, amendments, cancellations and searches can be performed online by any interested third party?	No
Are secured creditors paid first (i.e. before tax claims and employee claims) when a debtor defaults outside an insolvency procedure?	No
Are secured creditors paid first (i.e. before tax claims and employee claims) when a business is liquidated?	No
Are secured creditors subject to an automatic stay on enforcement when a debtor enters a court-supervised reorganization procedure? Does the law protect secured creditors' rights by providing clear grounds for relief from the stay and/or sets a time limit for it?	No

Strength of legal rights index (0–12)	Index score: 3
Does the law allow parties to agree on out of court enforcement at the time a security interest is created? Does the law allow the secured creditor to sell the collateral through public auction and private tender, as well as, for the secured creditor to keep the asset in satisfaction of the debt?	No

Depth of credit information index (0-8)	Credit bureau	Credit registry	Index score: 7
Are data on both firms and individuals distributed?	Yes	Yes	1
Are both positive and negative credit data distributed?	Yes	Yes	1
Are data from retailers or utility companies - in addition to data from banks and financial institutions - distributed?	Yes	No	1
Are at least 2 years of historical data distributed? (Credit bureaus and registries that distribute more than 10 years of negative data or erase data on defaults as soon as they are repaid obtain a score of 0 for this component.)	Yes	No	1
Are data on loan amounts below 1% of income per capita distributed?	Yes	Yes	1
By law, do borrowers have the right to access their data in the credit bureau or credit registry?	Yes	No	1
Can banks and financial institutions access borrowers' credit information online (for example, through an online platform, a system-to-system connection or both)?	Yes	Yes	1
Are bureau or registry credit scores offered as a value- added service to help banks and financial institutions assess the creditworthiness of borrowers?	No	No	0

Note: Prior to *Doing Business 2015*, the depth of credit information index covered only the first 6 features listed above. An economy receives a score of 1 if there is a "yes" to either bureau or registry. If the credit bureau or registry is not operational or covers less than 5% of the adult population, the total score on the depth of credit information index is 0.

Coverage	Credit bureau (% of adults)	Credit registry (% of adults)
Number of firms	25,886	9,325
Number of individuals	1,251,338	1,115,570
Percent of total	32.0	28.2

Protecting minority investors matters for the ability of companies to raise the capital they need to grow, innovate, diversify and compete. Effective regulations define related-party transactions precisely, promote clear and efficient disclosure requirements, require shareholder participation in major decisions of the company and set detailed standards of accountability for company insiders.

What do the indicators cover?

Doing Business measures the protection of minority investors from conflicts of interest through one set of indicators and shareholders' rights in corporate governance through another. The ranking of economies on the strength of minority investor protections is determined by sorting their distance to frontier scores for protecting minority investors. These scores are the simple average of the distance to frontier scores for the extent of conflict of interest regulation index and the extent of shareholder governance index. To make the data comparable across economies, a case study uses several assumptions about the business and the transaction.

The business (Buyer):

- Is a publicly traded corporation listed on the economy's most important stock exchange (or at least a large private company with multiple shareholders).
- Has a board of directors and a chief executive officer (CEO) who may legally act on behalf of Buyer where permitted, even if this is not specifically required by law.

The transaction involves the following details:

- Mr. James, a director and the majority shareholder of the company, proposes that the company purchase used trucks from another company he owns.
- The price is higher than the going price for used trucks, but the transaction goes forward.
- All required approvals are obtained, and all required disclosures made, though the transaction is prejudicial to Buyer.
- Shareholders sue the interested parties and the members of the board of directors.

WHAT THE PROTECTING MINORITY INVESTORS INDICATORS MEASURE

Extent of disclosure index (0-10)

Review and approval requirements for related-party transactions; Disclosure requirements for related-party transactions

Extent of director liability index (0-10)

Ability of minority shareholders to sue and hold interested directors liable for prejudicial related-party transactions; Available legal remedies (damages, disgorgement of profits, fines, imprisonment, rescission of the transaction)

Ease of shareholder suits index (0-10)

Access to internal corporate documents; Evidence obtainable during trial and allocation of legal expenses

Extent of conflict of interest regulation index (0–10)

Sum of the extent of disclosure, extent of director liability and ease of shareholder indices, divided by 3

Extent of shareholder rights index (0-10.5)

Shareholders' rights and role in major corporate decisions

Strength of governance structure index (0-10.5)

Governance safeguards protecting shareholders from undue board control and entrenchment

Extent of corporate transparency index (0-9)

Corporate transparency on ownership stakes, compensation, audits and financial prospects

Extent of shareholder governance index (0–10)

Sum of the extent of shareholders rights, strength of governance structure and extent of corporate transparency indices, divided by 3

Strength of investor protection index (0-10)

Simple average of the extent of conflict of interest regulation and extent of shareholder governance indices

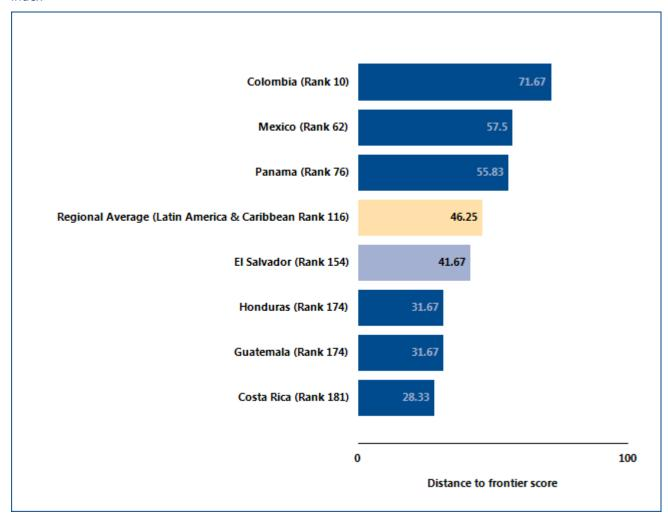
Where does the economy stand today?

How strong are minority investor protections against self-dealing in El Salvador? The economy has a score of 4.2 on the strength of minority investor protection index, with a higher score indicating stronger protections.

Globally, El Salvador stands at 154 in the ranking of 189 economies on the strength of minority investor

protection index (figure 7.1). While the indicator does not measure all aspects related to the protection of minority investors, a higher ranking does indicate that an economy's regulations offer stronger minority investor protections against self-dealing in the areas measured.

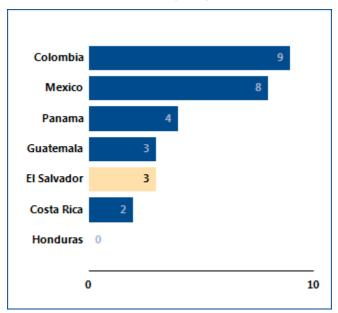
Figure 7.1 How El Salvador and comparator economies perform on the strength of minority investor protection index



One way to put an economy's scores on the protecting minority investors indicators into context is to see where the economy stands in the distribution of scores across comparator economies. Figures 7.2 through 7.7 highlight the scores on the various minority investor protection

Figure 7.2 How extensive are disclosure requirements?

Extent of disclosure index (0-10)



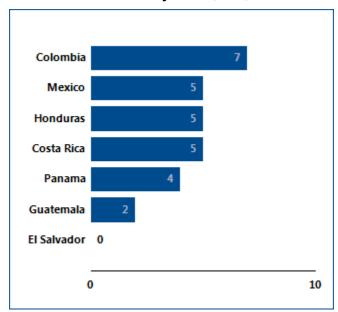
Note: Higher scores indicate greater disclosure.

Source: Doing Business database.

indices for El Salvador in 2014. A summary of scoring for the protecting minority investors indicators at the end of this chapter provides details on how the indices were calculated.

Figure 7.3 How extensive is the liability regime for directors?

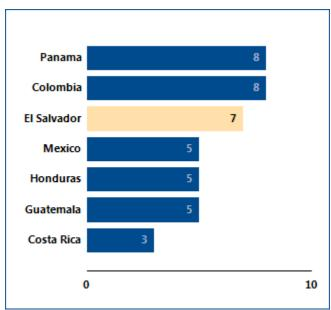
Extent of director liability index (0-10)



Note: Higher scores indicate greater liability of directors.

Figure 7.4 How easy is accessing internal corporate documents?

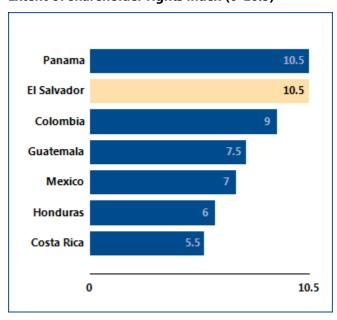
Ease of shareholder suits index (0-10)



Note: Higher scores indicate greater minority shareholder access to evidence before and during trial.

Figure 7.5 How extensive are shareholder rights?

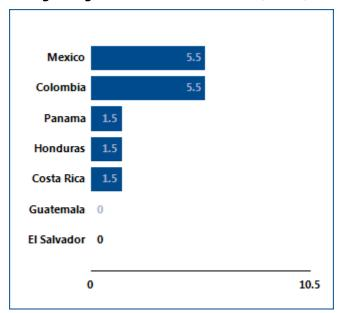
Extent of shareholder rights index (0-10.5)



Note: The higher the score, the stronger the protections. *Source: Doing Business* database.

Figure 7.6 How strong is the governance structure?

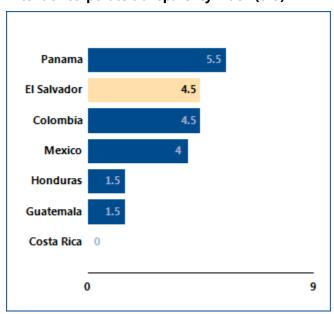
Strength of governance structure index (0-10.5)



Note: Higher scores indicate more stringent governance structure requirements.

Figure 7.7 How extensive is corporate transparency?

Extent of corporate transparency index (0-9)



Note: Higher scores indicate greater transparency.

Economies with the strongest protections of minority investors from self-dealing require detailed disclosure and define clear duties for directors. They also have well-functioning courts and up-to-date procedural rules that give minority shareholders the means to prove their case and obtain a judgment within a reasonable time. As a

result, reforms to strengthen minority investor protections may move ahead on different fronts—such as through new or amended company laws, securities regulations or civil procedure rules. What minority investor protection reforms has *Doing Business* recorded in El Salvador (table 7.1)?

Table 7.1 How has El Salvador strengthened minority investor protections—or not? By *Doing Business* report year from DB2010 to DB2015

DB year	Reform
DB2012	El Salvador strengthened investor protections by allowing greater access to corporate information during the trial.

Note: For information on reforms in earlier years (back to DB2006), see the *Doing Business* reports for these years, available at http://www.doingbusiness.org.

What are the details?

The protecting minority investors indicators reported here for El Salvador are based on detailed information collected through a survey of corporate and securities lawyers about securities regulations, company laws and court rules of evidence and procedure. To construct the six indicators on minority investor protection, scores are assigned to each based on a range of conditions relating

to disclosure, director liability, shareholder suits, shareholder rights, governance structure and corporate transparency in a standard case study (for more details, see the Data Notes section of the *Doing Business 2015* report). The summary below shows the details underlying the scores for El Salvador.

Table 7.2 Summary of scoring for the protecting minority investors indicators in El Salvador

	Answer	Score
	Allstrei	
Extent of disclosure index (0-10)		3.0
Which corporate body can provide legally sufficient approval for the Buyer-Seller transaction? (0-3)	Shareholders excluding interested parties	3
Is disclosure by the interested director to the board of directors required? (0-2)	No disclosure obligation	0
Is disclosure of the transaction in published periodic filings (annual reports) required? (0-2)	No disclosure obligation	0
Is immediate disclosure of the transaction to the public and/or shareholders required? (0-2)	No disclosure obligation	0
Must an external body review the terms of the transaction before it takes place? (0-1)	No	0
Extent of director liability index (0-10)		0.0
Can shareholders sue directly or derivatively for the damage caused by the Buyer-Seller transaction to the company? (0-1)	No	0
Can shareholders hold the interested director liable for the damage caused by the transaction to the company? (0-2)	Not liable	0
Can shareholders hold members of the approving body liable for the damage cause by the transaction to the company? (0-2)	Not liable	0
Must the interested director pay damages for the harm caused to the company upon a successful claim by a shareholder plaintiff? (0-1)	No	0
Must the interested director repay profits made from the transaction upon a successful claim by a shareholder plaintiff? (0-1)	No	0
Can both fines and imprisonment be applied against the interested indrector? (0-1)	No	0
Can a court void the transaction upon a successful claim by a shareholder plaintiff? (0-2)	Only in case of fraud or bad faith	0
Ease of shareholder suits index (0-10)		7.0
Before filing suit, can shareholders owning 10% of the company's share capital inspect the transaction documents? (0-1)	No	0
Can the plaintiff obtain any documents from the defendant	Any relevant document	3

and witnesses during trial? (0-3)		
Can the plaintiff request categories of documents from the	V	1
defendant without identifying specific ones? (0-1)	Yes	1
Can the plaintiff directly question the defendant and	N	1
witnesses during trial? (0-2)	No	1
Is the level of proof required for civil suits lower than that of		_
criminal cases? (0-1)	Yes	1
Can shareholder plaintiffs recover their legal expenses from		
the company? (0-2)	Yes if successful	1
Strength of minority investor protection index (0-10)		4.2
Extent of conflict of interest regulation index (0-10)		3.3
		10.5
Extent of shareholder rights index (0-10.5)		10.5
Can shareholders amend company bylaws or statutes with a	Yes	1.5
simple majority?		_
Can shareholders owning 10% of the company's share	Yes	1.5
capital call for an extraordinary meeting of shareholders?		-
Can shareholders remove members of the board of	Yes	1.5
directors before the end of their term.	1.03	1.5
Must a company obtain its shareholders' approval every	Yes	1.5
time it issues new shares?	163	1.5
Are shareholders automatically granted subscription rights	Yes	1 5
on new shares?	res	1.5
Must shareholders approve the election and dismissal of the		1.5
external auditor?	Yes	1.5
Can shareholders freely trade shares prior to a major	.,	
corporate action or meeting of shareholders?	Yes	1.5
		0.0
Strength of governance structure index (0-10.5)		0.0
Strength of governance structure index (0-10.5) Is the CEO barred from also serving as chair of the board of	Yes	0.0
Strength of governance structure index (0-10.5) Is the CEO barred from also serving as chair of the board of directors?	Yes	
Strength of governance structure index (0-10.5) Is the CEO barred from also serving as chair of the board of directors? Must the board of directors include independent board	Yes No	
Strength of governance structure index (0-10.5) Is the CEO barred from also serving as chair of the board of directors? Must the board of directors include independent board members?	No	1.5 0
Strength of governance structure index (0-10.5) Is the CEO barred from also serving as chair of the board of directors? Must the board of directors include independent board members? Must a company have a separate audit committee?		1.5
Strength of governance structure index (0-10.5) Is the CEO barred from also serving as chair of the board of directors? Must the board of directors include independent board members? Must a company have a separate audit committee? Must changes to the voting rights of a series or class of	No No	1.5 0 0
Strength of governance structure index (0-10.5) Is the CEO barred from also serving as chair of the board of directors? Must the board of directors include independent board members? Must a company have a separate audit committee? Must changes to the voting rights of a series or class of shares be approved only by the holders of the affected	No	1.5 0
Strength of governance structure index (0-10.5) Is the CEO barred from also serving as chair of the board of directors? Must the board of directors include independent board members? Must a company have a separate audit committee? Must changes to the voting rights of a series or class of shares be approved only by the holders of the affected shares?	No No	1.5 0 0
Strength of governance structure index (0-10.5) Is the CEO barred from also serving as chair of the board of directors? Must the board of directors include independent board members? Must a company have a separate audit committee? Must changes to the voting rights of a series or class of shares be approved only by the holders of the affected shares? Must a potential acquirer make a tender offer to all	No No	1.5 0 0
Strength of governance structure index (0-10.5) Is the CEO barred from also serving as chair of the board of directors? Must the board of directors include independent board members? Must a company have a separate audit committee? Must changes to the voting rights of a series or class of shares be approved only by the holders of the affected shares? Must a potential acquirer make a tender offer to all shareholders upon acquiring 50% of a company?	No No No	1.5 0 0 0
Strength of governance structure index (0-10.5) Is the CEO barred from also serving as chair of the board of directors? Must the board of directors include independent board members? Must a company have a separate audit committee? Must changes to the voting rights of a series or class of shares be approved only by the holders of the affected shares? Must a potential acquirer make a tender offer to all shareholders upon acquiring 50% of a company? Is cross-shareholding between 2 independent companies	No No No	1.5 0 0 0
Strength of governance structure index (0-10.5) Is the CEO barred from also serving as chair of the board of directors? Must the board of directors include independent board members? Must a company have a separate audit committee? Must changes to the voting rights of a series or class of shares be approved only by the holders of the affected shares? Must a potential acquirer make a tender offer to all shareholders upon acquiring 50% of a company? Is cross-shareholding between 2 independent companies limited to 10% of outstanding shares?	No No No	1.5 0 0 0
Strength of governance structure index (0-10.5) Is the CEO barred from also serving as chair of the board of directors? Must the board of directors include independent board members? Must a company have a separate audit committee? Must changes to the voting rights of a series or class of shares be approved only by the holders of the affected shares? Must a potential acquirer make a tender offer to all shareholders upon acquiring 50% of a company? Is cross-shareholding between 2 independent companies limited to 10% of outstanding shares? Is a subsidiary barred from acquiring shares issued by its	No No No No	1.5 0 0 0 0 0
Strength of governance structure index (0-10.5) Is the CEO barred from also serving as chair of the board of directors? Must the board of directors include independent board members? Must a company have a separate audit committee? Must changes to the voting rights of a series or class of shares be approved only by the holders of the affected shares? Must a potential acquirer make a tender offer to all shareholders upon acquiring 50% of a company? Is cross-shareholding between 2 independent companies limited to 10% of outstanding shares? Is a subsidiary barred from acquiring shares issued by its parent company?	No No No	1.5 0 0 0
Strength of governance structure index (0-10.5) Is the CEO barred from also serving as chair of the board of directors? Must the board of directors include independent board members? Must a company have a separate audit committee? Must changes to the voting rights of a series or class of shares be approved only by the holders of the affected shares? Must a potential acquirer make a tender offer to all shareholders upon acquiring 50% of a company? Is cross-shareholding between 2 independent companies limited to 10% of outstanding shares? Is a subsidiary barred from acquiring shares issued by its	No No No No	1.5 0 0 0 0 0
Strength of governance structure index (0-10.5) Is the CEO barred from also serving as chair of the board of directors? Must the board of directors include independent board members? Must a company have a separate audit committee? Must changes to the voting rights of a series or class of shares be approved only by the holders of the affected shares? Must a potential acquirer make a tender offer to all shareholders upon acquiring 50% of a company? Is cross-shareholding between 2 independent companies limited to 10% of outstanding shares? Is a subsidiary barred from acquiring shares issued by its parent company?	No No No No	1.5 0 0 0 0 0 1.5
Is the CEO barred from also serving as chair of the board of directors? Must the board of directors include independent board members? Must a company have a separate audit committee? Must changes to the voting rights of a series or class of shares be approved only by the holders of the affected shares? Must a potential acquirer make a tender offer to all shareholders upon acquiring 50% of a company? Is cross-shareholding between 2 independent companies limited to 10% of outstanding shares? Is a subsidiary barred from acquiring shares issued by its parent company? Extent of corporate transparency index (0-9)	No No No No No Yes	1.5 0 0 0 0 0 0 1.5 4.5
Is the CEO barred from also serving as chair of the board of directors? Must the board of directors include independent board members? Must a company have a separate audit committee? Must changes to the voting rights of a series or class of shares be approved only by the holders of the affected shares? Must a potential acquirer make a tender offer to all shareholders upon acquiring 50% of a company? Is cross-shareholding between 2 independent companies limited to 10% of outstanding shares? Is a subsidiary barred from acquiring shares issued by its parent company? Extent of corporate transparency index (0-9) Must ownership stakes representing 10% be disclosed?	No No No No No Yes	1.5 0 0 0 0 0 0 1.5 4.5
Strength of governance structure index (0-10.5) Is the CEO barred from also serving as chair of the board of directors? Must the board of directors include independent board members? Must a company have a separate audit committee? Must changes to the voting rights of a series or class of shares be approved only by the holders of the affected shares? Must a potential acquirer make a tender offer to all shareholders upon acquiring 50% of a company? Is cross-shareholding between 2 independent companies limited to 10% of outstanding shares? Is a subsidiary barred from acquiring shares issued by its parent company? Extent of corporate transparency index (0-9) Must ownership stakes representing 10% be disclosed? Must information about board members' other directorships	No Yes	1.5 0 0 0 0 0 0 1.5 4.5
Strength of governance structure index (0-10.5) Is the CEO barred from also serving as chair of the board of directors? Must the board of directors include independent board members? Must a company have a separate audit committee? Must changes to the voting rights of a series or class of shares be approved only by the holders of the affected shares? Must a potential acquirer make a tender offer to all shareholders upon acquiring 50% of a company? Is cross-shareholding between 2 independent companies limited to 10% of outstanding shares? Is a subsidiary barred from acquiring shares issued by its parent company? Extent of corporate transparency index (0-9) Must ownership stakes representing 10% be disclosed? Must information about board members' other directorships as well as basic information on their primary employment	No No No No No No No No No Yes No No	1.5 0 0 0 0 0 1.5 4.5 0
Strength of governance structure index (0-10.5) Is the CEO barred from also serving as chair of the board of directors? Must the board of directors include independent board members? Must a company have a separate audit committee? Must changes to the voting rights of a series or class of shares be approved only by the holders of the affected shares? Must a potential acquirer make a tender offer to all shareholders upon acquiring 50% of a company? Is cross-shareholding between 2 independent companies limited to 10% of outstanding shares? Is a subsidiary barred from acquiring shares issued by its parent company? Extent of corporate transparency index (0-9) Must ownership stakes representing 10% be disclosed? Must information about board members' other directorships as well as basic information on their primary employment be disclosed?	No Yes	1.5 0 0 0 0 0 0 1.5 4.5
Strength of governance structure index (0-10.5) Is the CEO barred from also serving as chair of the board of directors? Must the board of directors include independent board members? Must a company have a separate audit committee? Must changes to the voting rights of a series or class of shares be approved only by the holders of the affected shares? Must a potential acquirer make a tender offer to all shareholders upon acquiring 50% of a company? Is cross-shareholding between 2 independent companies limited to 10% of outstanding shares? Is a subsidiary barred from acquiring shares issued by its parent company? Extent of corporate transparency index (0-9) Must ownership stakes representing 10% be disclosed? Must information about board members' other directorships as well as basic information on their primary employment be disclosed? Must the compensation of individual managers be disclosed?	No No No No No No No No No Yes No No	1.5 0 0 0 0 0 1.5 4.5 0
Strength of governance structure index (0-10.5) Is the CEO barred from also serving as chair of the board of directors? Must the board of directors include independent board members? Must a company have a separate audit committee? Must changes to the voting rights of a series or class of shares be approved only by the holders of the affected shares? Must a potential acquirer make a tender offer to all shareholders upon acquiring 50% of a company? Is cross-shareholding between 2 independent companies limited to 10% of outstanding shares? Is a subsidiary barred from acquiring shares issued by its parent company? Extent of corporate transparency index (0-9) Must ownership stakes representing 10% be disclosed? Must information about board members' other directorships as well as basic information on their primary employment be disclosed? Must the compensation of individual managers be disclosed? Must financial statements contain explanatory notes on	No No No No No No No No No Yes No No	1.5 0 0 0 0 0 1.5 4.5 0 0
Strength of governance structure index (0-10.5) Is the CEO barred from also serving as chair of the board of directors? Must the board of directors include independent board members? Must a company have a separate audit committee? Must changes to the voting rights of a series or class of shares be approved only by the holders of the affected shares? Must a potential acquirer make a tender offer to all shareholders upon acquiring 50% of a company? Is cross-shareholding between 2 independent companies limited to 10% of outstanding shares? Is a subsidiary barred from acquiring shares issued by its parent company? Extent of corporate transparency index (0-9) Must ownership stakes representing 10% be disclosed? Must information about board members' other directorships as well as basic information on their primary employment be disclosed? Must the compensation of individual managers be disclosed? Must financial statements contain explanatory notes on significant accounting policies, trends, risks, uncertainties	No N	1.5 0 0 0 0 0 1.5 4.5 0
Strength of governance structure index (0-10.5) Is the CEO barred from also serving as chair of the board of directors? Must the board of directors include independent board members? Must a company have a separate audit committee? Must changes to the voting rights of a series or class of shares be approved only by the holders of the affected shares? Must a potential acquirer make a tender offer to all shareholders upon acquiring 50% of a company? Is cross-shareholding between 2 independent companies limited to 10% of outstanding shares? Is a subsidiary barred from acquiring shares issued by its parent company? Extent of corporate transparency index (0-9) Must ownership stakes representing 10% be disclosed? Must information about board members' other directorships as well as basic information on their primary employment be disclosed? Must the compensation of individual managers be disclosed? Must financial statements contain explanatory notes on	No N	1.5 0 0 0 0 0 1.5 4.5 0 0

auditor?		
Must audit reports be disclosed to the public?	Yes	1.5
Extent of shareholder governance index (0-10)		5.0

Source: Doing Business database.

PAYING TAXES

Taxes are essential. The level of tax rates needs to be carefully chosen—and needless complexity in tax rules avoided. Firms in economies that rank better on the ease of paying taxes in the *Doing Business* study tend to perceive both tax rates and tax administration as less of an obstacle to business according to the World Bank Enterprise Survey research.

What do the indicators cover?

Using a case scenario, Doing Business measures the taxes and mandatory contributions that a mediumsize company must pay in a given year as well as the administrative burden of paying taxes and contributions. This case scenario uses a set of financial statements and assumptions about transactions made over the year. Information is also compiled on the frequency of filing and payments as well as time taken to comply with tax laws. The ranking of economies on the ease of paying taxes is determined by sorting their distance to frontier scores on the ease of paying taxes. These scores are the simple average of the distance to frontier scores for each of the component indicators, with a threshold and a nonlinear transformation applied to one of the component indicators, the total tax rate⁵. The financial statement variables have been updated to be proportional to 2012 income per capita; previously they were proportional to 2005 income per capita. To make the data comparable across economies, several assumptions are used.

- TaxpayerCo is a medium-size business that started operations on January 1, 2012.
- The business starts from the same financial

WHAT THE PAYING TAXES INDICATORS MEASURE

Tax payments for a manufacturing company in 2013 (number per year adjusted for electronic and joint filing and payment)

Total number of taxes and contributions paid, including consumption taxes (value added tax, sales tax or goods and service tax)

Method and frequency of filing and payment

Time required to comply with 3 major taxes (hours per year)

Collecting information and computing the tax payable

Completing tax return forms, filing with proper agencies

Arranging payment or withholding

Preparing separate tax accounting books, if required

Total tax rate (% of profit before all taxes)

Profit or corporate income tax

Social contributions and labor taxes paid by the employer

Property and property transfer taxes

Dividend, capital gains and financial transactions taxes

Waste collection, vehicle, road and other taxes

 Taxes and mandatory contributions include corporate income tax, turnover tax and all

The nonlinear distance to frontier for the total tax rate is equal to the distance that write a second substitution as paid by show the threshold is defined as the total tax rate is equal to the distance that write a second substitution as the total tax rate is equal to the distance that write a second substitution as the total tax rate is equal to the distance that write and substitution as the total tax rate is equal to the distance that write and substitution as the total tax rate is equal to the distance that write and substitution are distance on a yearly basis! The transfer of the total tax rate is equal to the distance that minimizes distortions or maximizes efficiency in the tax system of an economy overall. Instead, it is mainly empirical in nature, set at the distance in the total tax rate is expected by the condition of the tax system of an economy overall. Instead, it is mainly empirical in nature, set at the distance in the manufacturing sector as observed through the paying taxes in the manufacturing sector as observed through the paying taxes in the manufacturing or from natural resources (all of which are outside the scope of the methodology). This year's threshold is 26.1%.

PAYING TAXES

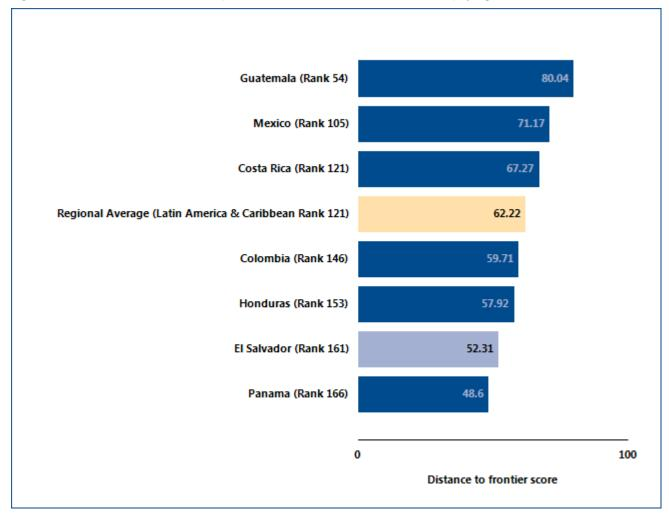
Where does the economy stand today?

What is the administrative burden of complying with taxes in El Salvador—and how much do firms pay in taxes? On average, firms make 53.0 tax payments a year, spend 320.0 hours a year filing, preparing and paying taxes and pay total taxes amounting to 38.7% of profit (see the summary at the end of this chapter for details). Most indicator sets refer to a case scenario in the largest business city of an economy, except for 11 economies for which the data are a population-weighted average of the

2 largest business cities. See the chapter on distance to frontier and ease of doing business ranking at the end of this profile for more details.

Globally, El Salvador stands at 161 in the ranking of 189 economies on the ease of paying taxes (figure 8.1). The rankings for comparator economies and the regional average ranking provide other useful information for assessing the tax compliance burden for businesses in El Salvador.

Figure 8.1 How El Salvador and comparator economies rank on the ease of paying taxes



PAYING TAXES

Economies around the world have made paying taxes faster and easier for businesses—such as by consolidating filings, reducing the frequency of payments or offering electronic filing and payment. Many have lowered tax rates. Changes have brought

concrete results. Some economies simplifying tax payment and reducing rates have seen tax revenue rise. What tax reforms has *Doing Business* recorded in El Salvador (table 8.1)?

Table 8.1 How has El Salvador made paying taxes easier—or not? By *Doing Business* report year from DB2010 to DB2015

DB year	Reform
DB2013	El Salvador introduced an alternative minimum tax.
DB2014	El Salvador made paying taxes more costly for companies by increasing the corporate income tax rate.

Note: For information on reforms in earlier years (back to DB2006), see the *Doing Business* reports for these years, available at http://www.doingbusiness.org.

PAYING TAXES

What are the details?

The indicators reported here for El Salvador are based on the taxes and contributions that would be paid by a standardized case study company used by *Doing Business* in collecting the data (see the section in this chapter on what the indicators cover). Tax practitioners are asked to review a set of financial statements as well as a standardized list of assumptions and transactions that the company completed during its 2nd year of operation. Respondents are asked how much taxes and mandatory contributions the business must pay and how these taxes are filed and paid.

LOCATION OF STANDARDIZED COMPANY

City: San Salvador

The taxes and contributions paid are listed in the summary below, along with the associated number of payments, time and tax rate.

Table 8.2 Summary of tax rates and administration

Tax or mandatory contribution	Payments (number)	Notes on payments	Time (hours)	Statutory tax rate	Tax base	Total tax rate (% of profit)	Notes on total tax rate
Corporate income tax	13		128	30%	taxable profit	19.6	
Employer paid - Social security contributions	12		96	7.5%	gross salaries	8.5	
Employer paid - Pension fund contributions (AFP)	0	paid jointly	0	6.75%	gross salaries	7.6	
Municipal tax	1		0	various rates	total assets	1.1	
Employer paid - Training tax (INSAFORP)	12		0	1%	gross salaries	1.1	
Capital gains tax	0	paid jointly	0	10%	capital gains	0.5	
Business license tax	1		0		fixed fee	0.2	
Vehicle taxes	1		0		fixed fee	0.1	
Fuel tax	1		0	20c per gallon	fuel consumpti on	0	
Value added tax (VAT)	12		96	13%	value added	0	not included

Tax or mandatory contribution	Payments (number)	Notes on payments	Time (hours)	Statutory tax rate	Tax base	Total tax rate (% of profit)	Notes on total tax rate
Employee paid - Social security contributions	0	paid jointly	0	3%	gross salaries	0	withheld
Employee paid - Pension fund contributions (AFP)	0	paid jointly	0	6.25%	gross salaries	0	withheld
Totals	53.0		320.0			38.7	

In today's globalized world, making trade between economies easier is increasingly important for business. Excessive document requirements, burdensome customs procedures, inefficient port operations and inadequate infrastructure all lead to extra costs and delays for exporters and importers, stifling trade potential. Research shows that exporters in developing countries gain more from a 10% drop in their trading costs than from a similar reduction in the tariffs applied to their products in global markets.

What do the indicators cover?

Doing Business measures the time and cost (excluding tariffs and the time and cost for sea transport) associated with exporting and importing a standard shipment of goods by sea transport, and the number of documents necessary to complete the transaction. The indicators cover predefined stages such as documentation requirements and procedures at customs and other regulatory agencies as well as at the port. They also cover trade logistics, including the time and cost of inland transport to the largest business city. The ranking of economies on the ease of trading across borders is determined by sorting their distance to frontier scores for trading across borders. These scores are the simple average of the distance to frontier scores for each of the component indicators. To make the data comparable across economies, Doing Business uses several assumptions about the business and the traded goods.

The business:

- Is located in the economy's largest business city. For the 11 economies with a population of more than 100 million, data for a second city have been added.
- Is a private, limited liability company, domestically owned and does not operate with special export or import privileges.
- Conducts export and import activities, but does not have any special accreditation such as an authorized economic operator status.

WHAT THE TRADING ACROSS BORDERS INDICATORS MEASURE

Documents required to export and import (number)

Bank documents

Customs clearance documents

Port and terminal handling documents

Transport documents

Time required to export and import (days)

Obtaining, filling out and submitting all the documents

Inland transport and handling

Customs clearance and inspections

Port and terminal handling

Does not include sea transport time

Cost required to export and import (US\$ per container)

All documentation

Inland transport and handling

Customs clearance and inspections

Port and terminal handling

Official costs only, no bribes

The traded product:

- Is not hazardous nor includes military items.
- Does not require refrigeration or any other special environment.
- Do not require any special phytosanitary or environmental safety standards other than accepted international standards.
- Is one of the economy's leading export or import products.
- Is transported in a dry-cargo, 20-foot full container load.

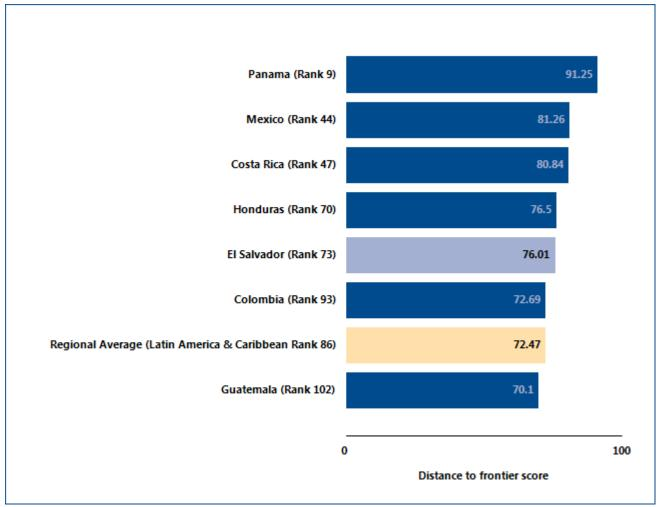
Where does the economy stand today?

What does it take to export or import in El Salvador? According to data collected by *Doing Business*, exporting a standard container of goods requires 7 documents, takes 13.0 days and costs \$1045.0. Importing the same container of goods requires 7 documents, takes 10.0 days and costs \$1035.0 (see the summary of four predefined stages and documents at the end of this chapter for details). Most indicator sets refer to a case scenario in the largest business city of an economy, except for 11 economies for which the data are a

population-weighted average of the 2 largest business cities. See the chapter on distance to frontier and ease of doing business ranking at the end of this profile for more details.

Globally, El Salvador stands at 73 in the ranking of 189 economies on the ease of trading across borders (figure 9.1). The rankings for comparator economies and the regional average ranking provide other useful information for assessing how easy it is for a business in El Salvador to export and import goods.

Figure 9.1 How El Salvador and comparator economies rank on the ease of trading across borders



In economies around the world, trading across borders as measured by *Doing Business* has become faster and easier over the years. Governments have introduced tools to facilitate trade—including single windows, risk-based inspections and electronic data interchange

systems. These changes help improve the trading environment and boost firms' international competitiveness. What trade reforms has *Doing Business* recorded in El Salvador (table 9.1)?

Table 9.1 How has El Salvador made trading across borders easier—or not? By *Doing Business* report year from DB2010 to DB2015

DB year	Reform
DB2014	El Salvador made trading across borders easier by developing a one-stop shop for exporting and by implementing electronic data interchange systems.

Note: For information on reforms in earlier years (back to DB2006), see the *Doing Business* reports for these years, available at http://www.doingbusiness.org. *Source: Doing Business* database.

What are the details?

The indicators reported here for El Salvador are based on a set of specific predefined stages for trading a standard shipment of goods by ocean transport (see the section in this chapter on what the indicators cover). Information on the required documents and the time and cost to complete export and import is collected from local freight forwarders, shipping lines, customs brokers, port officials and banks.

LOCATION OF STANDARDIZED COMPANY

Port Name: Acajutla

City: San Salvador

The predefined stages, and the associated time and cost, for exporting and importing a standard shipment of goods are listed in the summary below, along with the required documents.

Table 9.2 Summary of predefined stages and documents for trading across borders in El Salvador

Stages to export	Time (days)	Cost (US\$)
Customs clearance and inspections	3	120
Documents preparation	4	380
Inland transportation and handling	3	400
Ports and terminal handling	3	145
Totals	13	1,045

Stages to import	Time (days)	Cost (US\$)
Customs clearance and inspections	2	120
Documents preparation	3	370
Inland transportation and handling	2	400
Ports and terminal handling	3	145
Totals	10	1,035

Documents to export
Bill of lading
Cargo release order
Commercial invoice
Customs export declaration
Packing list
Technical standard/health certificate
Terminal handling receipts

Documents to import
Bill of lading
Cargo release order
Commercial invoice
Customs import declaration
Packing list
Technical standard/health certificate
Terminal handling receipts

ENFORCING CONTRACTS

Effective commercial dispute resolution has many benefits. Courts are essential for entrepreneurs because they interpret the rules of the market and protect economic rights. Efficient and transparent courts encourage new business relationships because businesses know they can rely on the courts if a new customer fails to pay. Speedy trials are essential for small enterprises, which may lack the resources to stay in business while awaiting the outcome of a long court dispute.

What do the indicators cover?

Doing Business measures the efficiency of the judicial system in resolving a commercial dispute before local courts. Following the step-by-step evolution of a standardized case study, it collects data relating to the time, cost and procedural complexity of resolving a commercial lawsuit. The ranking on the ease of enforcing contracts is the simple average of the percentile rankings on its component indicators: procedures, time and cost.

The dispute in the case study involves the breach of a sales contract between 2 domestic businesses. The case study assumes that the court hears an expert on the quality of the goods in dispute. This distinguishes the case from simple debt enforcement. To make the data comparable across economies, *Doing Business* uses several assumptions about the case:

- The seller and buyer are located in the economy's largest business city. For the 11 economies with a population of more than 100 million, data for a second city have been added.
- The buyer orders custom-made goods, then fails to pay.
- The seller sues the buyer before a competent court.
- The value of the claim is 200% of the income per capita or the equivalent in local currency of USD 5,000, whichever is greater.

WHAT THE ENFORCING CONTRACTS INDICATORS MEASURE

Procedures to enforce a contract through the courts (number)

Steps to file and serve the case Steps for trial and judgment Steps to enforce the judgment

Time required to complete procedures (calendar days)

Time to file and serve the case

Time for trial and obtaining judgment

Time to enforce the judgment

Cost required to complete procedures (% of claim)

Average attorney fees
Court costs

Enforcement costs

- The seller requests a pretrial attachment to secure the claim.
- The dispute on the quality of the goods requires an expert opinion.
- The judge decides in favor of the seller; there is no appeal.
- The seller enforces the judgment through a public sale of the buyer's movable assets.

ENFORCING CONTRACTS

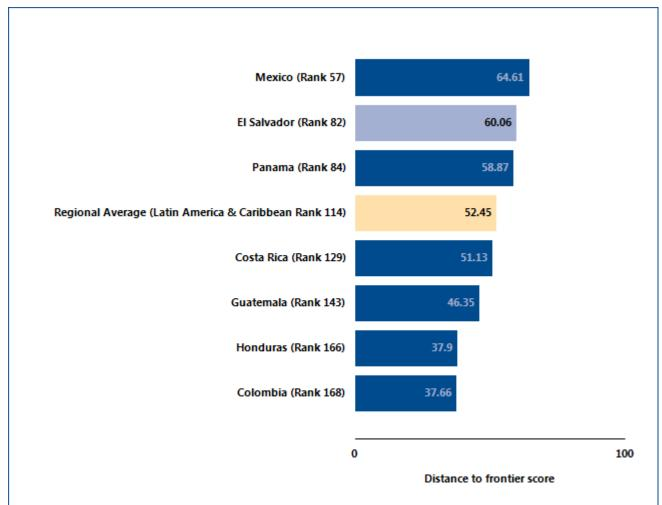
Where does the economy stand today?

How efficient is the process of resolving a commercial dispute through the courts in El Salvador? According to data collected by *Doing Business*, contract enforcement takes 786.0 days, costs 19.2% of the value of the claim and requires 35.0 procedures (see the summary at the end of this chapter for details). Most indicator sets refer to a case scenario in the largest business city of an economy, except for 11 economies for which the data are a population-weighted average of the 2 largest

business cities. See the chapter on distance to frontier and ease of doing business ranking at the end of this profile for more details.

Globally, El Salvador stands at 82 in the ranking of 189 economies on the ease of enforcing contracts (figure 10.1). The rankings for comparator economies and the regional average ranking provide other useful benchmarks for assessing the efficiency of contract enforcement in El Salvador.

Figure 10.1 How El Salvador and comparator economies rank on the ease of enforcing contracts



ENFORCING CONTRACTS

What are the details?

The indicators reported here for El Salvador are based on a set of specific procedural steps required to resolve a standardized commercial dispute through the courts (see the section in this chapter on what the indicators cover). These procedures, and the time and cost of completing them, are identified through study of the codes of civil procedure and other court regulations, as well as through questionnaires completed by local litigation lawyers (and, in a quarter of the economies covered by *Doing Business*, by judges as well).

COURT NAME	
Claim value:	USD 7,265
Court name:	San Salvador Civil and Commercial Courts
City:	San Salvador

Table 10.2 Summary of time, cost and procedures for enforcing a contract in El Salvador

Indicator	El Salvador	Latin America & Caribbean average
Time (days)	786	737
Filing and service	40	
Trial and judgment	381	
Enforcement of judgment	365	
Cost (% of claim)	19.2	30.6
Attorney cost (% of claim)	15.0	
Court cost (% of claim)	3.0	
Enforcement Cost (% of claim)	1.2	
Procedures (number)	35	40
Number of procedures (without bonus points)	35	
Total number of procedures (including bonus points)	35	

No.	Procedures
	Filing and service:
1	Plaintiff requests payment: Plaintiff or his lawyer asks Defendant orally or in writing to comply with the contract.
2	Plaintiff hires a lawyer: Plaintiff hires a lawyer.
*	Plaintiff files a summons and complaint: Plaintiff files a summons and complaint with the court (orally or in writing).
*	Plaintiff pays court fees: Plaintiff pays court fees (e.g. court duties, stamp duties, or any other type of court fees). Answer 'yes' even if Plaintiff recovers these costs.
3	Registration of court case: Registration of court case by the court administration (this can include assigning a reference number to the case).
*	Assignment of court case to a judge: Assignment of court case to a judge (through a random procedure, automated system, ruling of an administrative judge, court officer, etc).
4	Judicial scrutiny of summons and complaint: Judge examines Plaintiff's summons and complaint for formal requirements as a matter of law or standard practice.
*	Judge admits summons and complaint: Judge admits summons and complaint (after verifying the formal requirements).
5	Plaintiff requests service of process on Defendant: Plaintiff requests in writing to the court for an order that process be served on Defendant.
6	Court order for service: Upon Plaintiff's request, judge orders process be served on Defendant.
7	Delivery of summons and complaint to person authorized to perform service of process on Defendant: The judge or a court officer delivers the summons to a summoning office, officer, or authorized person (including Plaintiff), for service of process on Defendant.
8	Attempt at physical delivery: An attempt to physically deliver summons and complaint to Defendant is made.
*	Proof of service: Plaintiff submits proof of service to court, as required by law or standard practice.
*	Application for pre-judgment attachment: Plaintiff submits an application in writing for the attachment of Defendant's property prior to judgment.
*	Decision on pre-judgment attachment: Judge decides whether to grant Plaintiff's request for pre-judgment attachment of Defendant's property and notifies Plaintiff and Defendant of the decision.
9	Pre-judgment attachment order: Defendant's property is attached prior to judgment. Attachment order either involves physical attachment, or is achieved by freezing, registering, marking, or otherwise separating and restricting Defendant's movement of specific moveable assets.
10	Custody of assets attached prior to judgment: If physical attachment is ordered, Defendant's attached assets are placed in the custody or control of an enforcement officer or private bailiff.

No.	Procedures
11	Report on pre-judgment attachment: Court enforcement officer or private bailiff issues and delivers a report on the attachment of Defendant's property to the judge.
	Trial and judgment:
*	Defendant files preliminary objections.: Defendant presents preliminary objections to the court. (Preliminary exemptions differ from answers on the merits. Examples of preliminary motions are motions to dismiss on the basis of the statute of limitations or jurisdictional objections, etc.) Checke
12	Judge's resolution on preliminary objections: Judge decides on preliminary objections separately from the merits of the case. Checked as 'yes' if preliminary objections are commonly made (step 30) and if judge resolves the question before rendering his decision.
13	Defendant files an answer to Plaintiff's claim: Defendant files a written pleading which includes his answer or defense on the merits of the case (see assumption 4).
14	Filing of written submissions: Plaintiff and Defendant file written pleadings and submissions with the court and transmit copies of the written pleadings or submissions to one another. The pleadings may or may not include witness statements or expert (witness) statements.
*	Court appointment of independent expert: Judge appoints, either at the parties' request or at his own initiative, an independent expert to decide whether the quality of the goods Plaintiff delivered to Defendant is adequate. (see assumption 5-b).
15	Notification of court-appointment of independent expert: The court notifies both parties that the court is appointing an independent expert (see assumption 5-b).
*	Delivery of expert report by court-appointed expert: The independent expert, appointed by the court, delivers his or her expert report to the court (see assumption 5-b).
*	Setting of date for mediation hearing: The judge sets a date for a mediation hearing, sometimes also called a 'pre-trial conference,' and notifies the parties of the hearing date.
16	Mediation hearing: The judge, during this informal meeting with the parties, encourages them to settle the case (acting as mediator). The case cannot be settled, the judge may draft a pre-trial conference report, after which the case may be allocated to another judge for tr
*	List of (expert) witnesses: The parties file a list of (expert) witnesses with the court (see assumption 5-a).
17	Summoning of (expert) witnesses: The court summons (expert) witnesses to appear in court for the oral hearing or trial (see assumption 5-a).
18	Oral hearing (prevalent in civil law): The parties argue the merits of the case at an oral hearing before the judge. Witnesses and a court-appointed independent expert may be heard and questioned at the oral hearing.
19	Trial (prevalent in common law): The parties argue the merits of the case at (an) oral session(s) before the court. Witnesses and expert witnesses are questioned and cross-examined during trial.
*	Final arguments: The parties present their final factual and legal arguments to the court either by oral presentation or by a written submission.
20	Writing of judgment: The judge produces a written copy of the judgment.

No.	Procedures	
21	Court notification of availability of the written judgment: The court notifies the parties that the written judgment is available at the courthouse.	
22	Plaintiff receives a copy of the judgment: Plaintiff receives a copy of the written judgment which is 100% in favor of Plaintiff (see assumption 6).	
23	Defendant is formally notified of the judgment: Plaintiff or court formally notifies the Defendant of the judgment. The appeal period starts to run from the day the Defendant is formally notified of the judgment.	
24	Appeal period: By law Defendant has the opportunity to appeal the judgment during a specified period. Defendant decides not to appeal. Seller decides to start enforcing the judgment when the appeal period ends (see assumption 8).	
25	Order for reimbursement by Defendant of Plaintiff's court fees: The judgment orders Defendant to reimburse Plaintiff for the court fees Plaintiff has advanced, because Defendant has lost the case.	
	Enforcement of judgment:	
*	Plaintiff hires a lawyer: Plaintiff hires a lawyer to enforce the judgment or continues to be represented by a lawyer during the enforcement of judgment phase.	
*	Plaintiff requests an enforcement order: Plaintiff applies to the court to obtain the enforcement order ('seal' on judgment).	
26	Plaintiff advances enforcement fees: Plaintiff pays the fees related to the enforcement of the judgment.	
27	Identification of Defendant's assets by court official or Defendant for purposes of enforcement: The judge, a court enforcement officer, a private bailiff or the Defendant himself identifies Defendant's movable assets for the purposes of enforcing the judgment through a sale of Defendant's assets.	
28	Attachment: Defendant's movable goods are attached (physically or by registering, marking or separating assets).	
29	Report on execution of attachment: A court enforcement officer or private bailiff delivers a report on the attachment of Defendant's movable goods to the judge.	
30	Valuation or appraisal of attached movable goods: The court or court-appointed valuation expert evaluates the attached goods.	
31	Call for public auction: Judge calls a public auction by, for example, advertising or publication in the newspapers.	
32	Sale through public auction: The Defendant's movable property is sold at public auction.	
33	Judge's decision on bids: Judge determines the adequacy of the bids presented at public auction.	
34	Distribution of proceeds: The proceeds of the public auction are distributed to Plaintiff (and, where applicable, to other creditors, according to the rules of priority).	
35	Payment: Court orders that the proceeds of the public auction or the direct sale be delivered to Plaintiff.	

^{*} Not counted in the total number of procedures. *Source: Doing Business* database.

RESOLVING INSOLVENCY

A robust bankruptcy system functions as a filter, ensuring the survival of economically efficient companies and reallocating the resources of inefficient ones. Fast and cheap insolvency proceedings result in the speedy return of businesses to normal operation and increase returns to creditors. By improving the expectations of creditors and debtors about the outcome of insolvency proceedings, well-functioning insolvency systems can facilitate access to finance, save more viable businesses and thereby improve growth and sustainability in the economy overall.

What do the indicators cover?

Doing Business studies the time, cost and outcome of insolvency proceedings involving domestic legal entities. These variables are used to calculate the recovery rate, which is recorded as cents on the dollar recouped by secured creditors through reorganization, liquidation or debt enforcement (foreclosure) proceedings. To determine the present value of the amount recovered by creditors, *Doing Business* uses the lending rates from the International Monetary Fund, supplemented with data from central banks and the Economist Intelligence Unit.

In addition, *Doing Business* evaluates the adequacy and integrity of the existing legal framework applicable to liquidation and reorganization proceedings through the strength of insolvency framework index. The index tests whether economies adopted internationally accepted good practices in four areas: commencement of proceedings, management of debtor's assets, reorganization proceedings and creditor participation.

The ranking of the Resolving Insolvency indicator is based on the recovery rate and the total score of the strength of insolvency framework index. The Resolving Insolvency indicator does not measure insolvency proceedings of individuals and financial institutions. The data are derived from survey responses by local insolvency practitioners and verified through a study of laws and regulations as well as public information on bankruptcy systems.

WHAT THE RESOLVING INSOLVENCY INDICATORS MEASURE

Time required to recover debt (years)

Measured in calendar years

Appeals and requests for extension are included

Cost required to recover debt (% of debtor's estate)

Measured as percentage of estate value

Court fees

Fees of insolvency administrators

Lawyers' fees

Assessors' and auctioneers' fees

Other related fees

Outcome

Whether business continues operating as a going concern or business assets are sold piecemeal

Recovery rate for creditors

Measures the cents on the dollar recovered by secured creditors

Outcome for the business (survival or not) determines the maximum value that can be recovered

Official costs of the insolvency proceedings are deducted

Depreciation of furniture is taken into account

Present value of debt recovered

Strength of insolvency framework index (0-16)

Sum of the scores of four component indices:

Commencement of proceedings index (0-3)

Management of debtor's assets index (0-6)

Reorganization proceedings index (0-3)

Creditor participation index (0-4)

RESOLVING INSOLVENCY

Where does the economy stand today?

Combination of quality regulations and efficient practice characterize the top-performing economies. How efficient are insolvency proceedings in El Salvador? According to data collected by *Doing Business*, resolving insolvency takes 3.5 years on average and costs 12.0% of the debtor's estate, with the most likely outcome being that the company will be sold as piecemeal sale. The average recovery rate is 33.2 cents on the dollar. Most indicator sets refer to a case scenario in the largest business city of an economy, except for 11 economies for which the data are a population-weighted average of the 2 largest business cities. See the chapter on distance to frontier and ease of doing business ranking at the end of this profile for more details.

According to data collected by *Doing Business*, El Salvador scores 2.0 out of 3 points on the commencement of proceedings index, 4.0 out of 6 points on the management of debtor's assets index, 0.0 out of 3 points on the reorganization proceedings index, and 3.0 out of 4 points on the creditor participation index. El Salvador's total score on the strength of insolvency framework index is 9.0 out of 16.

Globally, El Salvador stands at 79 in the ranking of 189 economies on the ease of resolving insolvency (figure 11.1). The rankings for comparator economies and the regional average ranking provide other useful benchmarks for assessing the efficiency of insolvency proceedings in El Salvador.

Figure 11.1 How El Salvador and comparator economies rank on the ease of resolving insolvency

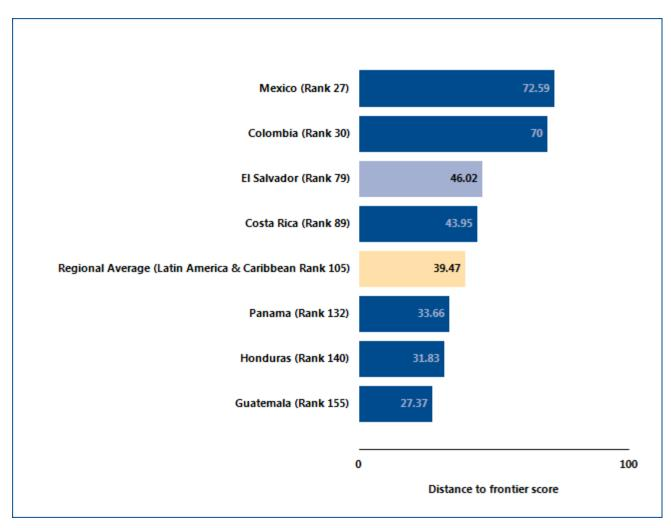
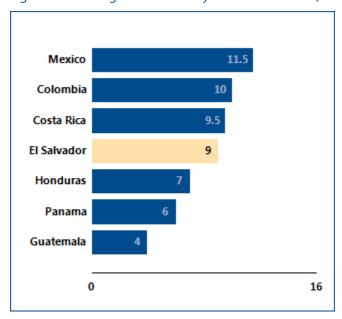


Figure 11.2 Recovery Rate (0-100) - El Salvador



Source: Doing Business database.

Figure 11.3 Strength of insolvency framework index (0-16) - El Salvador



Doing Business measures flexibility in the regulation of employment, specifically as it affects the hiring and redundancy of workers and the rigidity of working hours. This year, for the first time, the indicators measuring flexibility in labor market regulations focus on those affecting the food retail industry, using a standardized case study of a cashier in a supermarket. Also new is that Doing Business collects data on regulations applying to employees hired through temporary-work agencies as well as on those applying to permanent employees or employees hired on fixed-term contracts. The indicators also cover additional areas of labor market regulation, including social protection schemes and benefits as well as labor disputes.

Over the period from 2007 to 2011 improvements were made to align the methodology for the labor market regulation indicators (formerly the employing workers indicators) with the letter and spirit of the International Labour Organization (ILO) conventions. Only 6 of the 188 ILO conventions cover areas measured by Doing Business: employee termination, weekend work, holiday with pay, night work, protection against unemployment and medical care and sickness benefits. The Doing Business methodology is fully consistent with these 6 conventions. The ILO conventions covering areas related to the labor market regulation indicators do not include the ILO core labor standards—8 conventions covering the right to collective bargaining, the elimination of forced labor, the abolition of child labor and equitable treatment in employment practices.

Between 2009 and 2011 the World Bank Group worked with a consultative group—including labor lawyers, employer and employee representatives, and experts from the ILO, the Organisation for Economic Cooperation and Development (OECD), civil society and the private sector—to review the methodology for the labor market regulation indicators and explore future areas of research.

A full report with the conclusions of the consultative group is available at:

http://www.doingbusiness.org/methodology/employing-workers.

Doing Business 2015 presents the data for the labor market regulation indicators in an annex. The report does not present rankings of economies on these indicators nor include the topic in the aggregate distance to frontier score or ranking on the ease of doing business. Detailed data collected on labor market regulations are available on the Doing Business website (http://www.doingbusiness.org). The data on labor market regulations are based on a detailed survey of employment regulations that is completed by local lawyers and public officials. Employment laws and regulations as well as secondary sources are reviewed to ensure accuracy. To make the data comparable across economies, several assumptions about the worker and the business are used.

The worker:

- Is a cashier in a supermarket or a grocery store
- Is a full-time employee
- Is not a member of the labor union, unless membership is mandatory

The business:

- Is a limited liability company (or the equivalent in the economy) with 60 employees.
- Operates a supermarket or grocery store in the economy's largest business city. For 11 economies the data are also collected for the second largest business city.
- Is subject to collective bargaining agreements if such agreements cover more than 50% of the food retail sector and they apply even to firms that are not party to them.
- Abides by every law and regulation but does not grant workers more benefits than those mandated by law, regulation or (if applicable) collective bargaining agreements.

What are the details?

The data reported here for El Salvador are based on a detailed survey of labor market regulation that is completed by local lawyers and public officials. Employment laws and regulations as well as secondary sources are reviewed to ensure accuracy.

Difficulty of hiring index

Difficulty of hiring covers 4 areas: (i) whether fixed-term contracts are prohibited for permanent tasks; (ii) the maximum cumulative duration of fixed-term contracts; (iii) the minimum wage for a cashier, age 19, with 1 year of work experience; and (iv) the ratio of the minimum

wage to the average value added per worker. The average value added per worker is the ratio of an economy's GNI per capita to the working-age population as a percentage of the total population.

Difficulty of hiring index	Data
Fixed-term contracts prohibited for permanent tasks?	Yes
Maximum length of a single fixed-term contract (months)	No limit
Maximum length of fixed-term contracts, including renewals (months)	No limit
Minimum wage applicable to the worker assumed in the case study (US\$/month)	243.49
Ratio of minimum wage to value added per worker	0.49

Rigidity of hours index

Rigidity of hours covers 7 areas: (i) whether the workweek can extend to 50 hours or more (including overtime) for 2 months in a year to respond to a seasonal increase in workload; (ii) the maximum number of days allowed in the workweek; (iii) the premium for night work (as a percentage of hourly pay); (iv) the

premium for work on a weekly rest day (as a percentage of hourly pay); (v) whether there are restrictions on night work; (vi) whether there are restrictions on weekly holiday work; and (vii) the average paid annual leave for workers with 1 year of tenure, 5 years of tenure and 10 years

of tenure.

Rigidity of hours index	Data
50-hour workweek allowed for 2 months a year in case of a seasonal increase in workload?	Yes
Maximum working days per week	6.0
Premium for night work (% of hourly pay)	25%
Premium for work on weekly rest day (% of hourly pay)	100%
Major restrictions on night work?	Yes
Major restrictions on weekly holiday?	Yes
Paid annual leave for a worker with 1 year of tenure (in working days)	11.0
Paid annual leave for a worker with 5 years of tenure (in working days)	11.0
Paid annual leave for a worker with 10 years of tenure (in working days)	11.0
Paid annual leave (average for workers with 1, 5 and 10 years of tenure, in working days)	11.0

Difficulty of redundancy index

Difficulty of redundancy index looks at 9 questions: (i) what the length is in months of the maximum probationary period; (ii) whether redundancy is disallowed as a basis for terminating workers; (iii) whether the employer needs to notify a third party (such as a government agency) to terminate 1 redundant worker; (iv) whether the employer needs to notify a third party to terminate a group of 9 redundant workers; (v)

whether the employer needs approval from a third party to terminate 1 redundant worker; (vi) whether the employer needs approval from a third party to terminate a group of 9 redundant workers; (vii) whether the law requires the employer to reassign or retrain a worker before making the worker redundant; (viii) whether priority rules apply for redundancies; and (ix) whether priority rules apply for reemployment.

Difficulty of redundancy index	Data
Maximum length of probationary period (months)	1.0
Dismissal due to redundancy allowed by law?	Yes
Third-party notification if 1 worker is dismissed?	No
Third-party approval if 1 worker is dismissed?	No
Third-party notification if 9 workers are dismissed?	No
Third-party approval if 9 workers are dismissed?	No
Retraining or reassignment obligation before redundancy?	No
Priority rules for redundancies?	No
Priority rules for reemployment?	No

Redundancy cost

Redundancy cost measures the cost of advance notice requirements, severance payments and penalties due when terminating a redundant worker, expressed in weeks of salary. The average value of notice

requirements and severance payments applicable to a worker with 1 year of tenure, a worker with 5 years and a worker with 10 years is considered. One month is recorded as 4 and 1/3 weeks.

Redundancy cost indicator (in salary weeks)	Data
Notice period for redundancy dismissal for a worker with 1 year of tenure	0.0
Notice period for redundancy dismissal for a worker with 5 years of tenure	0.0
Notice period for redundancy dismissal for a worker with 10 years of tenure	0.0
Notice period for redundancy dismissal (average for workers with 1, 5 and 10 years of tenure)	0.0
Severance pay for redundancy dismissal for a worker with 1 year of tenure	4.3
Severance pay for redundancy dismissal for a worker with 5 years of tenure	21.4
Severance pay for redundancy dismissal for a worker with 10 years of tenure	42.9
Severance pay for redundancy dismissal (average for workers with 1, 5 and 10 years of tenure)	22.9

Source: Doing Business database.

Social protection schemes and benefits & Labor disputes

Doing Business collects data on the existence of unemployment protection schemes as well as data on whether employers are legally required to provide health insurance for employees with permanent contracts.

Doing Business also assesses the mechanisms available to resolve labor disputes. More specifically, it collects data on what courts would be competent to hear labor disputes and whether the competent court is specialized in resolving labor disputes.

Social protection schemes and benefits & Labor disputes indicator	Data
Availability of unemployment protection scheme?	No
Health insurance existing for permanent employees?	No
Availability of courts or court sections specializing in labor disputes?	Yes

DISTANCE TO FRONTIER AND EASE OF DOING BUSINESS RANKING

This year's report presents results for 2 aggregate measures: the distance to frontier score and the ease of doing business ranking, which for the first time this year is based on the distance to frontier score. The ease of doing business ranking compares economies with one another; the distance to frontier score benchmarks economies with respect to regulatory best practice, showing the absolute distance to the best performance on each *Doing Business* indicator. When compared across years, the distance to frontier score shows how much the regulatory environment for local entrepreneurs in an economy has changed over time in absolute terms, while the ease of doing business ranking can show only how much the regulatory environment has changed relative to that in other economies.

Distance to Frontier

The distance to frontier score captures the gap between an economy's performance and a measure of best practice across the entire sample of 31 indicators for 10 *Doing Business* topics (the labor market regulation indicators are excluded). For starting a business, for example, Canada and New Zealand have the smallest number of procedures required (1), and New Zealand the shortest time to fulfill them (0.5 days). Slovenia has the lowest cost (0.0), and Australia, Colombia and 110 other economies have no paid-in minimum capital requirement (table 15.1 in the *Doing Business 2015* report).

Calculation of the distance to frontier score

Calculating the distance to frontier score for each economy involves 2 main steps. First, individual component indicators are normalized to a common unit where each of the 31 component indicators y (except for the total tax rate) is rescaled using the linear transformation (worst – y)/(worst – frontier). In this formulation the frontier represents the best performance on the indicator across all economies since 2005 or the third year after data for the indicator were collected for the first time. For legal indicators such as those on getting credit or protecting minority investors, the frontier is set at the highest possible value. For the total tax rate, consistent with the use of a threshold in calculating the rankings on this indicator, the frontier is

defined as the total tax rate at the 15th percentile of the overall distribution for all years included in the analysis. For the time to pay taxes the frontier is defined as the lowest time recorded among all economies that levy the 3 major taxes: profit tax, labor taxes and mandatory contributions, and value added tax (VAT) or sales tax. In addition, the cost to export and cost to import for each year are divided by the GDP deflator, to take the general price level into account when benchmarking these absolute-cost indicators across economies with different inflation trends. The base year for the deflator is 2013 for all economies.

In the same formulation, to mitigate the effects of extreme outliers in the distributions of the rescaled data for most component indicators (very few economies need 700 days to complete the procedures to start a business, but many need 9 days), the worst performance is calculated after the removal of outliers. The definition of outliers is based on the distribution for each component indicator. To simplify the process, 2 rules were defined: the 95th percentile is used for the indicators with the most dispersed distributions (including time, cost, minimum capital and number of payments to pay taxes), and the 99th percentile is used for number of procedures and number of documents to trade. No outlier was removed for component indicators bound by definition or construction, including legal index scores (such as the depth of credit information index, extent of conflict of interest regulation index and strength of insolvency framework index) and the recovery rate (figure 15.1 in the Doing Business 2015 report).

Second, for each economy the scores obtained for individual indicators are aggregated through simple averaging into one distance to frontier score, first for each topic and then across all 10 topics: starting a business, dealing with construction permits, getting electricity, registering property, getting credit, protecting minority investors, paying taxes, trading across borders, enforcing contracts and resolving insolvency. More complex aggregation methods—such as principal components and unobserved components—yield a ranking nearly identical to the simple average used by *Doing Business*⁶. Thus *Doing Business* uses the simplest

⁶ See Djankov, Manraj and others (2005). Principal components and unobserved components methods yield a ranking nearly identical to

method: weighting all topics equally and, within each topic, giving equal weight to each of the topic components⁷.

An economy's distance to frontier score is indicated on a scale from 0 to 100, where 0 represents the worst performance and 100 the frontier. All distance to frontier calculations are based on a maximum of 5 decimals. However, indicator ranking calculations and the ease of doing business ranking calculations are based on 2 decimals. The difference between an economy's distance to frontier score in any previous year and its score in 2014 illustrates the extent to which the economy has closed the gap to the regulatory frontier over time. And in any given year the score measures how far an economy is from the best performance at that time.

Treatment of the total tax rate

This year, for the first time, the total tax rate component of the paying taxes indicator set enters the distance to frontier calculation in a different way than any other indicator. The distance to frontier score obtained for the total tax rate is transformed in a nonlinear fashion before it enters the distance to frontier score for paying taxes. As a result of the nonlinear transformation, an increase in the total tax rate has a smaller impact on the distance to frontier score for the total tax rate—and therefore on the distance to frontier score for paying taxes—for economies with a below-average total tax rate than it would have in the calculation done in previous years (line B is smaller than line A in figure 15.2 of the Doing Business 2015 report). And for economies with an extreme total tax rate (a rate that is very high relative to the average), an increase has a greater impact on both these distance to frontier scores than before (line D is bigger than line C in figure 15.2 of the Doing Business 2015 report).

The nonlinear transformation is not based on any economic theory of an "optimal tax rate" that minimizes distortions or maximizes efficiency in an economy's

that from the simple average method because both these methods assign roughly equal weights to the topics, since the pairwise correlations among indicators do not differ much. An alternative to the simple average method is to give different weights to the topics, depending on which are considered of more or less importance in the context of a specific economy.

overall tax system. Instead, it is mainly empirical in nature. The nonlinear transformation along with the threshold reduces the bias in the indicator toward economies that do not need to levy significant taxes on companies like the *Doing Business* standardized case study company because they raise public revenue in other ways—for example, through taxes on foreign companies, through taxes on sectors other than manufacturing or from natural resources (all of which are outside the scope of the methodology). In addition, it acknowledges the need of economies to collect taxes from firms.

Calculation of scores for economies with 2 cities covered

For each of the 11 economies for which a second city was added in this year's report, the distance to frontier score is calculated as the population-weighted average of the distance to frontier scores for the 2 cities covered (table 12.1). This is done for the aggregate score, the scores for each topic and the scores for all the component indicators for each topic.

Table 12.1 Weights used in calculating the distance to frontier scores for economies with 2 cities covered

Economy	City	Weight (%)
Panaladach	Dhaka	78
Bangladesh	Chittagong	22
Brazil	São Paulo	61
Diazii	Rio de Janeiro	39
China	Shanghai	55
Cilila	Beijing	45
India	Mumbai	47
India	Delhi	53
Indonesia	Jakarta	78
indonesia	Surabaya	22
lanan	Tokyo	65
Japan	Osaka	35
Mexico	Mexico City	83
Iviexico	Monterrey	17
Nigoria	Lagos	77
Nigeria	Kano	23
Pakistan	Karachi	65
Pakistan	Lahore	35
Russian Federation	Moscow	70
Russian rederation	St. Petersburg	30
United States	New York	60
Officed States	Los Angeles	40

Source: United Nations, Department of Economic and Social Affairs, Population Division, World Urbanization Prospects, 2014 Revision. http://esa.un.org/unpd/wup/CD-ROM/Default.aspx.

⁷ For getting credit, indicators are weighted proportionally, according to their contribution to the total score, with a weight of 60% assigned to the strength of legal rights index and 40% to the depth of credit information index. Indicators for all other topics are assigned equal weights

Economies that improved the most across 3 or more *Doing Business* topics in 2013/14

Doing Business 2015 uses a simple method to calculate which economies improved the ease of doing business the most. First, it selects the economies that in 2013/14 implemented regulatory reforms making it easier to do business in 3 or more of the 10 topics included in this year's aggregate distance to frontier score. Twenty-one economies meet this criterion: Azerbaijan; Benin; the Democratic Republic of Congo; Côte d'Ivoire; the Czech Republic; Greece; India; Ireland; Kazakhstan; Lithuania; the former Yugoslav Republic of Macedonia; Poland; Senegal; the Seychelles; Spain; Switzerland; Taiwan, China; Tajikistan; Togo; Trinidad and Tobago; and the United Arab Emirates. Second, Doing Business sorts these economies on the increase in their distance to frontier score from the previous year using comparable data.

Selecting the economies that implemented regulatory reforms in at least 3 topics and had the biggest improvements in their distance to frontier scores is intended to highlight economies with ongoing, broadbased reform programs. The improvement in the distance to frontier score is used to identify the top improvers because this allows a focus on the absolute improvement—in contrast with the relative improvement shown by a change in rankings—that economies have made in their regulatory environment for business.

Ease of *Doing Business* ranking

The ease of doing business ranking ranges from 1 to 189. The ranking of economies is determined by sorting the aggregate distance to frontier scores, rounded to 2 decimals.

RESOURCES ON THE DOING BUSINESS WEBSITE

Current features

News on the *Doing Business* project http://www.doingbusiness.org

Rankings

How economies rank—from 1 to 189 http://www.doingbusiness.org/rankings

Data

All the data for 189 economies—topic rankings, indicator values, lists of regulatory procedures and details underlying indicators http://www.doingbusiness.org/data

Reports

Access to *Doing Business* reports as well as subnational and regional reports, reform case studies and customized economy and regional profiles

http://www.doingbusiness.org/reports

Methodology

The methodologies and research papers underlying *Doing Business*

http://www.doingbusiness.org/methodology

Research

Abstracts of papers on *Doing Business* topics and related policy issues

http://www.doingbusiness.org/research

Doing Business reforms

Short summaries of DB2015 business regulation reforms, lists of reforms since DB2008 and a ranking simulation tool

http://www.doingbusiness.org/reforms

Historical data

Customized data sets since DB2004 http://www.doingbusiness.org/custom-query

Law library

Online collection of business laws and regulations relating to business http://www.doingbusiness.org/law-library

Contributors

More than 10,700 specialists in 189 economies who participate in *Doing Business*http://www.doingbusiness.org/contributors/doing-business

Entrepreneurship data

Data on business density (number of newly registered companies per 1,000 working-age people) for 139 economies

http://www.doingbusiness.org/data/exploretopics/ent repreneurship

Distance to frontier

frontier

Data benchmarking 189 economies to the frontier in regulatory practice http://www.doingbusiness.org/data/distance-to-

Information on good practices

Showing where the many good practices identified by *Doing Business* have been adopted http://www.doingbusiness.org/data/good-practice

Doing Business iPhone App

Doing Business at a Glance—presenting the full report, rankings and highlights for each topic for the iPhone, iPad and iPod touch http://www.doingbusiness.org/specialfeatures/iphone

























www.doingbusiness.org

ISBN 978-1-4648-0351-2

SKU 210351

